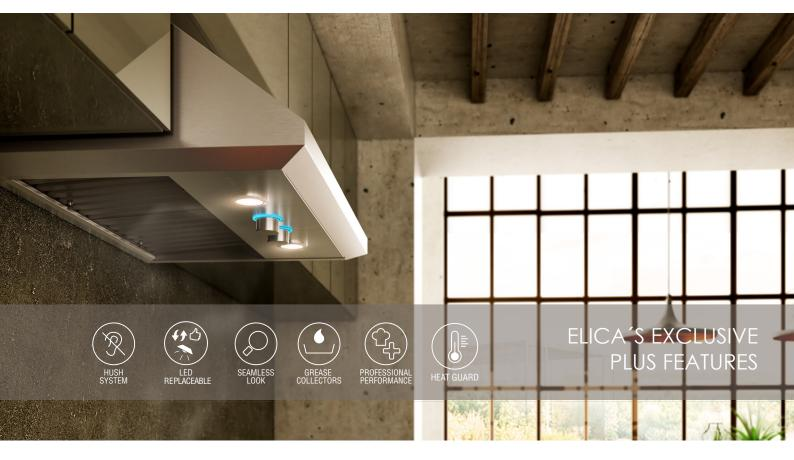
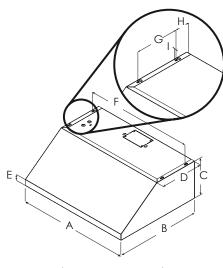
ELICA PRO SERIES **CERVINIA**





Available in 30" and 36" widths and only 10" high, the Cervinia is a streamlined version of the full-size Calabria model. This hood features professional styling, seamless welded corner craftsmanship, a powerful 600 CFM blower with high airflow, heavy duty stainless steel baffle grease filters, Replaceable LED lighting, plus backlit hidden metallic in/out knobs for convenience and safety. Cervinia also delivers higher efficiency and easy maintenance for a cleaner kitchen.





	ECV630S3	ECV636\$3
Α	30" (76 cm)	36" (91.54 cm)
В	23" (58.4 cm)	
С	11 ½2" (27.9 cm)	
D	11 ¹¹ / ₁₆ " (29.7 cm)	
E	2 ¹⁹ /32" (6.6 cm)	
F	29" (73.3 cm)	35" (88.9 cm)
G	7½" (19 cm)	
Н	2%16" (6.5 cm)	
ĺ	³ /8" (1 cm)	

ELICA PRO SERIES

CERVINIA







SPECIFICATIONS

	30" Unit	36" Unit
Model:	ECV630\$3	ECV636S3
Dimensions:	30"W x 23"D x 11 1∕32"H	36"W x 23"D x 111⁄32"H
Blower Type(internal):	600 CFM (4 -speed)	600 CFM (4 -speed)
Blower Performance:		
Speed 1	170 CFM	
Speed 2	280 CFM	
Speed 3	440 CFM	
Speed 4 Noise (sones):	600 CFM	
Woking Speed	Min: 2.34, Max: 7	
Finish:	Stainless Steel	
Controls:	Fully retractable rotating knobs with blue backlighting	
Illumination: (replaceable lamps 1 intensity)	2 LED, 7.5 W	
Filter Type:	2 Dishwasher-Safe, 2 Professional Stainless Steel,	
Angled Baffle Filters:	Angled Baffle Filter z	
Duct Transition:	Rectangular 3" $1/4 \times 10$ " (top and rear)	
Installation Type:	Ducted Installation Only	
Electrical:	120V - 60 Hz	
KITS:		
Long Chimney	KIT2159	KIT2158
Extension Kit 6":		
Long Chimney	KIT2160	KIT2161
Extension Kit 12":		
Back Splash Kit:	KIT0142864	KIT0142867
CONSUMABLE PARTS:		
Replacement	GF044A	GF03ZA
Grease Filter (1):		
Replacement		
Light Bulb (1):	LMP0131098	
		L

*Consumable parts are sold in units of one (1). Order accordingly

PLUS FEATURES



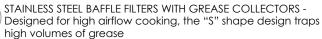
HUSH SYSTEM - An exclusive sound deadening technology that effectively reduces sound levels by over 35%



LED CONSUMER REPLACEABLE BULB - High quality LED lighting usually requires a skilled technician to replace lamps. Avoid this expense with Elica's new LED lamps that enable homeowners to replace in seconds









PROFESSIONAL PERFORMANCE - Special features and high performances for models with aspiration capacity between 600 and 1200 CFM's



HEAT GUARD - Senses extreme temperatures (>158 degrees) and automatically adjusts the blower speed to HIGH

