

# ASSEMBLY INSTRUCTIONS COASTER FINE FURNITURE



Fine Furniture for every stage of life

100439 *BAR UNIT* 

REVISION 0 : 07/17/2017 REVISION 1 : 07/16/2019 REVISION 2 : 03/18/2020 REVISION 3 : 07/20/2022

**PAGE 1 OF 13** 

# ITEM: 100439

## **ASSEMBLY INSTRUCTIONS**

## **ASSEMBLY TIPS:**

1. Remove hardware from box and sort by size.

2. Please check to see that all hardware and parts are present prior to start of assembly.

3. Please follow attached instructions in the same sequence as numbered to assure fast & easy assembly.

## WARNING!

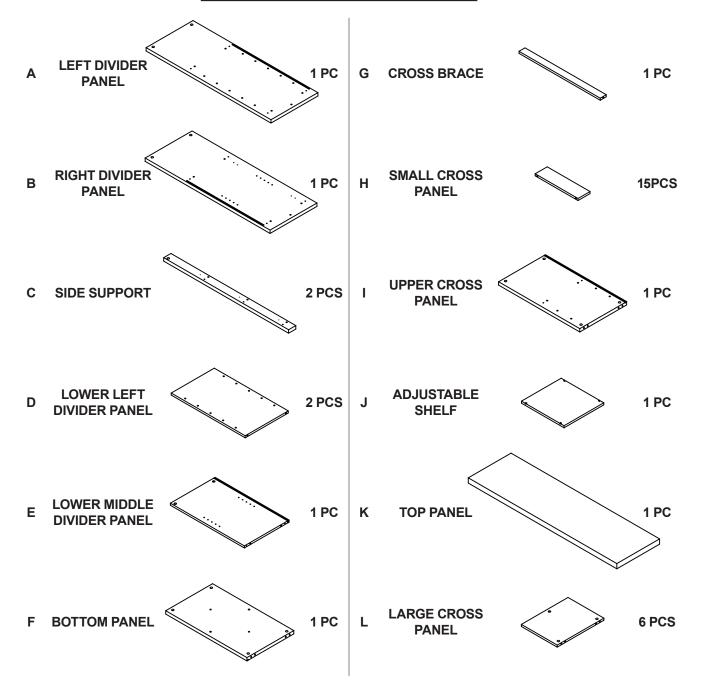
1. Don't attempt to repair or modify parts that are broken or defective. Please contact the store immediately. 2. This product is for home use only and not intended for commercial establishments.



ASSEMBLY TIME

70 MINUTES

## PARTS IDENTIFICATION



## NOTE:

Phillips head screw driver is required in the assembly process; however, manufacturer does not provide this item.

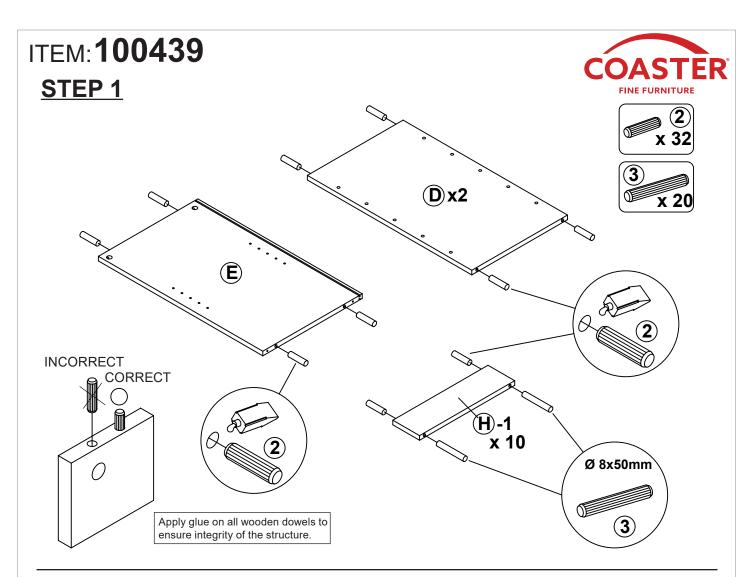
# M DOOR 1PC O GLASS FINE FURNITURE N BACK PANEL 2 PCS

| z HARDWARE IDENTIFICATION |                          |             |        |    |                                  |            |        |
|---------------------------|--------------------------|-------------|--------|----|----------------------------------|------------|--------|
| NO                        | DESCRIPTION              | FIGURE      | Q'TY   | NO | DESCRIPTION                      | FIGURE     | Q'TY   |
| 1                         | GLUE 40g                 |             | 2 PCS  | 11 | HINGE                            |            | 2 PCS  |
| 2                         | WOODEN DOWEL<br>Ø 8x30mm |             | 68 PCS | 12 | HINGE SCREW<br>Ø 4x15mm          | attitut (b | 8 PCS  |
| 3                         | WOODEN DOWEL<br>Ø 8x50mm |             | 20 PCS | 13 | HANGING CUP<br>HOLDER            |            | 1 PC   |
| 4                         | CAM BOLT<br>Ø 7x35.5mm   |             | 34 PCS | 14 | ⊓ - sharped iron<br>bar          |            | 6 PCS  |
| 5                         | CAM LOCK<br>Ø 15x12mm    |             | 34 PCS | 15 | FIXER                            |            | 6 PCS  |
| 6                         | SCREW<br>Ø 4.5x42mm      | ATTITUTE OF | 2 PCS  | 16 | FIXER SCREW<br>Ø 3x19mm          |            | 16 PCS |
| 7                         | PIN<br>Ø 4.9x8mm         |             | 4 PCS  | 17 | FILLING PIECE<br>Ø 12mm x 6 HOLE |            | 1 PC   |
| 8                         | PLASTIC FEET<br>Ø 15mm   |             | 7 PCS  | 18 | STICKER<br>Ø 20mm                |            | 6 PCS  |
| 9                         | HANDLE                   |             | 1 PC   | 19 | SCREW DRIVER                     |            | 1 PC   |
| 10                        | HANDLE BOLT              |             | 1 PC   |    |                                  |            |        |

Z9,Z10,Z11,Z13,Z14 not included in blister packaging.

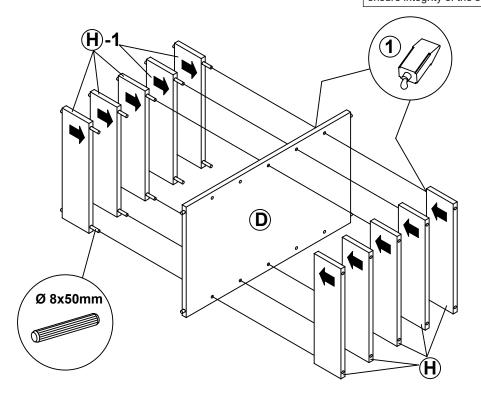
## NOTE:

Phillips head screw driver is required in the assembly process; however, manufacturer does not provide this item.





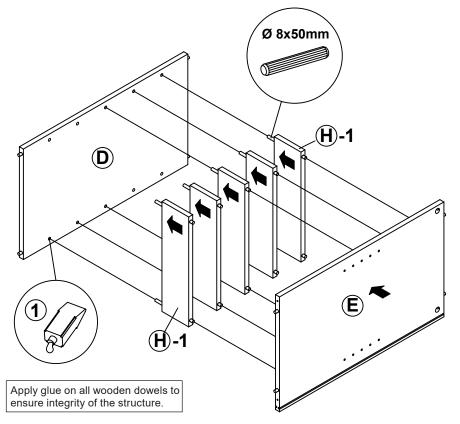
Apply glue on all wooden dowels to ensure integrity of the structure.



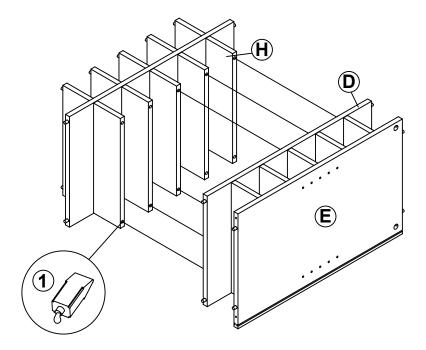
# ITEM: 100439

# STEP 3

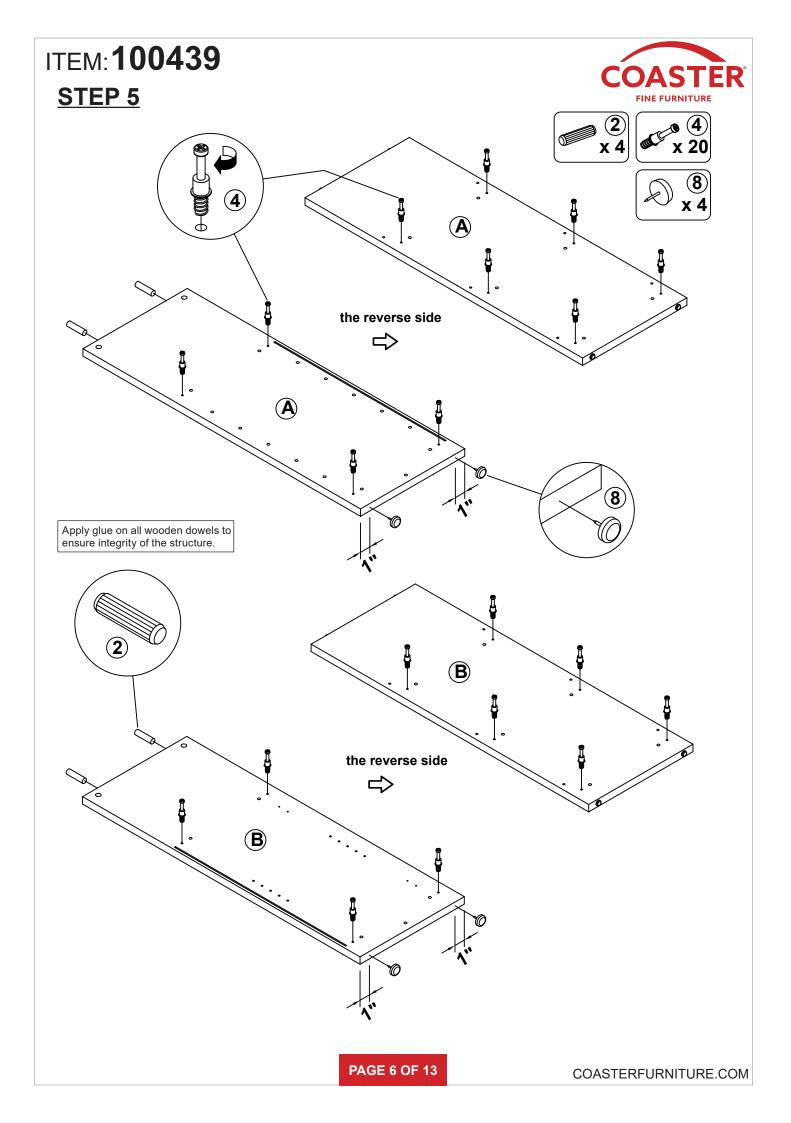


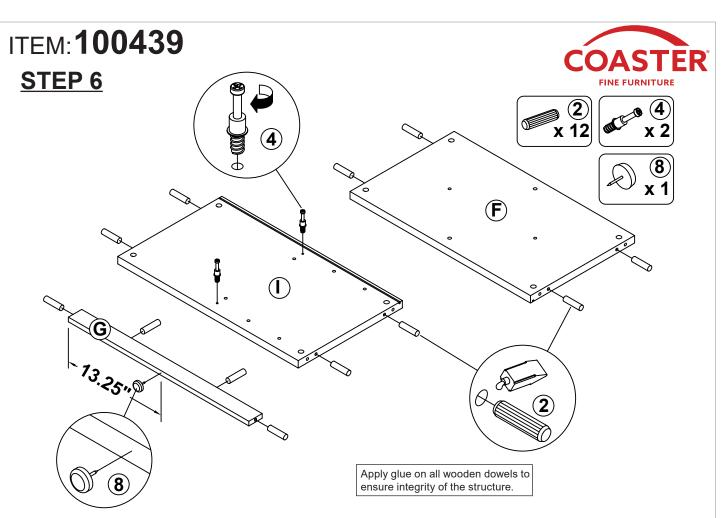


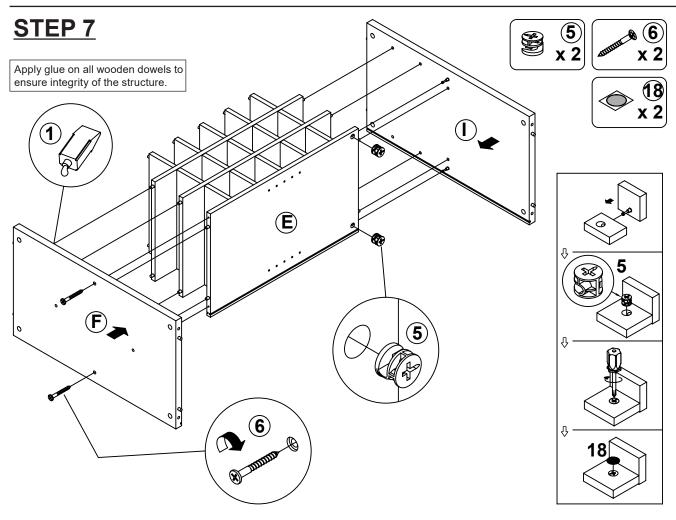
# STEP 4



Apply glue on all wooden dowels to ensure integrity of the structure.







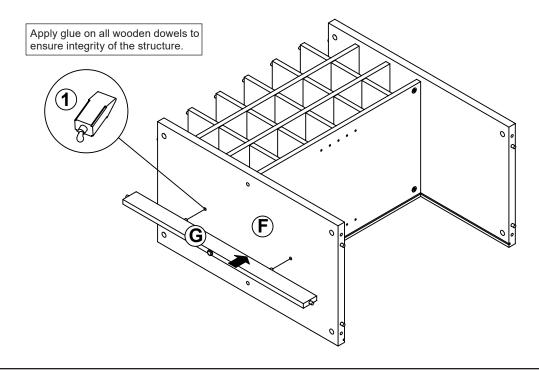
**PAGE 7 OF 13** 

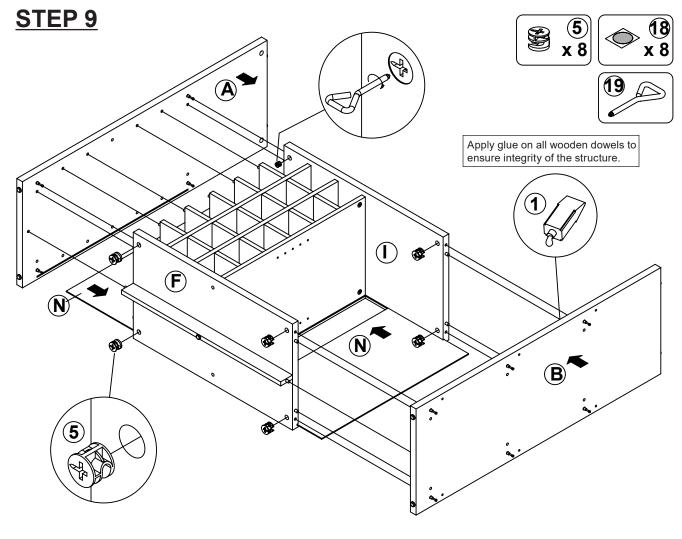
COASTERFURNITURE.COM

# ITEM: 100439 STEP 8

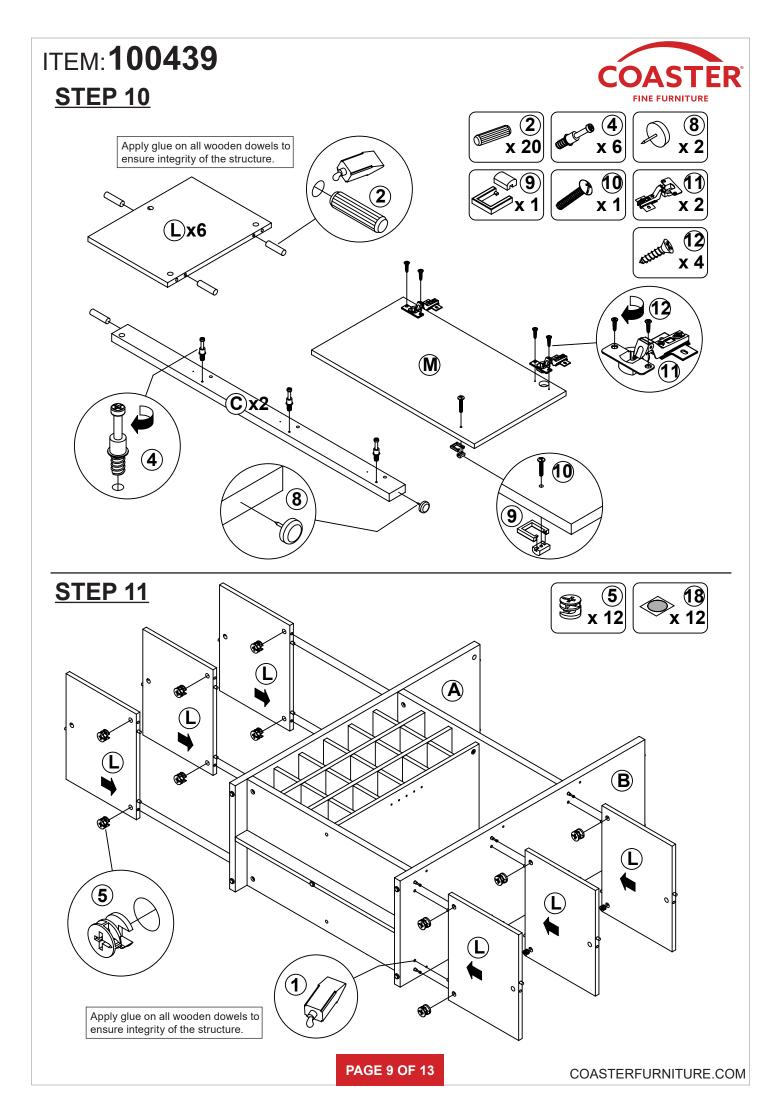


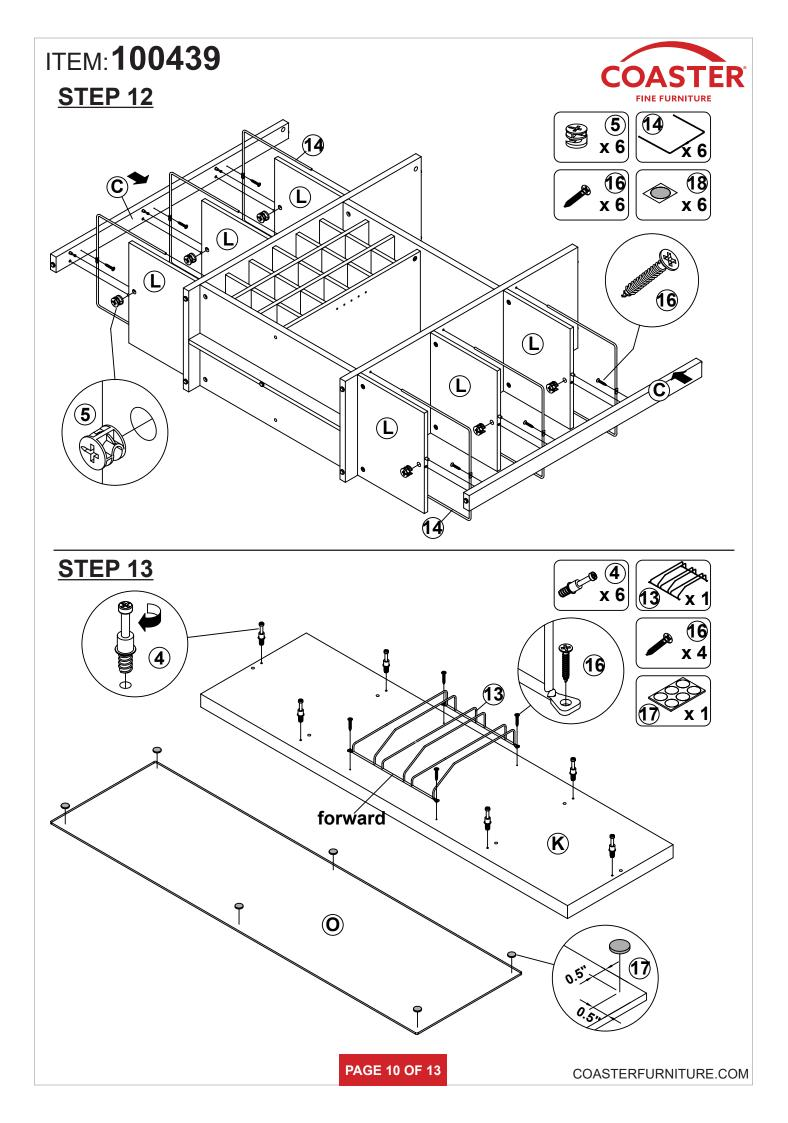
COASTERFURNITURE.COM

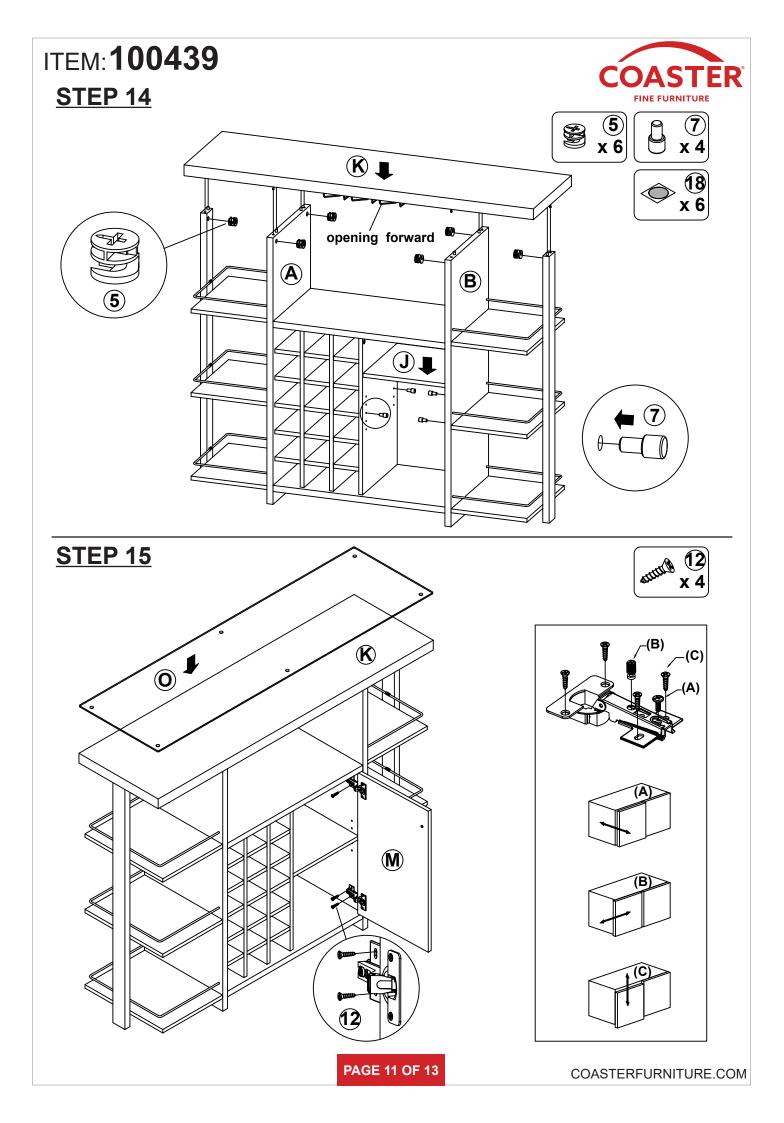




**PAGE 8 OF 13** 







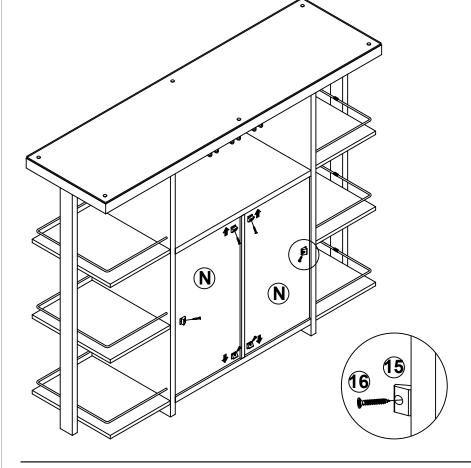


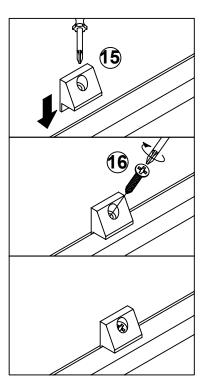




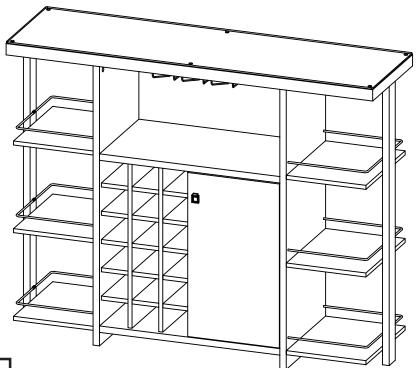








# STEP 17 COMPLETE

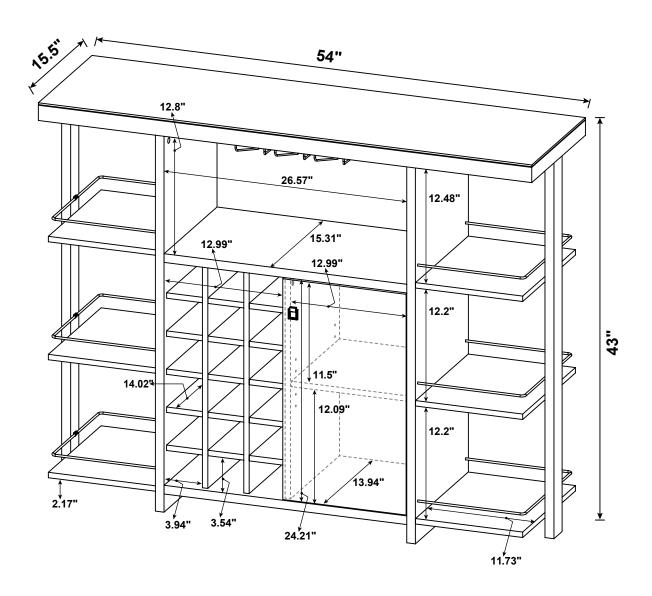






# ITEM: 100439





Note: Dimension tolerance ±5%