RF30BB6900

SAMSUNG

Bespoke 3-Door French Door Refrigerator (30 cu. ft.) with Family Hub[™]



Signature Features

Customizable Door Colors

Customize the design of your refrigerator with changeable door panels. Choose from a variety of colors and two finishes to create a space that fits your style.

Family Hub[™]

Samsung's Family Hub[™] refrigerator helps you connect to what's most important: your family and home. Family Hub[™] lets you see inside your refrigerator, manage your family's calendars, stream music, see who's at the front door and much more, all right from your fridge.

Beverage Center[™]

Quick access to refreshingly cool, filtered water two ways. Choose from an internal dispenser or a built-in pitcher that automatically refills, with the option to infuse with a flavor.

Extra-large Capacity

With 30 cu. ft. of capacity, this spacious refrigerator is designed for convenience, offering flexibility and organization to store and access all your favorite foods with ease.

Bespoke 3-Door French Door Standard Color Models





Custom Panel-Ready with Charcoal Glass Family Hub[™] Panel

White Glass

Custom Panel-Ready with White Glass

Familv Hub[™] Panel

Pink Glass

Navy Steel



White Glass Top and Family Hub[™] Panels with Matte Gray Glass Bottom Panel

Emerald

Green Steel

Sunrise Yellow Morning Blue Clementine Glass Glass Glass



Design

Stainless Steel

Customizable Door Colors

Tuscan Steel

Charcoal Glass

- Modern Design
- Recessed Handle

- Technology
- Family Hub[™]

Matte Grey

Glass

Matte Black

Steel

- Beverage Center[™]
- Wi-Fi Fnabled

Performance

- Dual Ice Maker with Ice Bites
- 30 cu. ft. Capacity
- Twin Cooling Plus

Rating



ENERGY STAR[®] rated: 693 kWh/yr

RF30BB6900

SAMSUNG

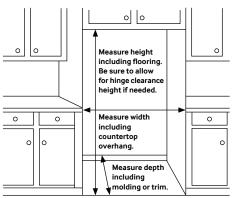
Bespoke 3-Door French Door Refrigerator (30 cu. ft.) with Family Hub[™]

Installation Specifications

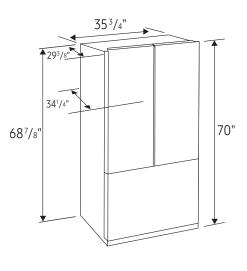
- 1. Measure the height, width and depth of the opening, making sure to include baseboards, molding tile, countertop overhang, etc. Check to be sure there is enough room to open the door (consider walls, islands or other obstacles when measuring).
- 2. Refer to illustration below to determine dimensions.
- 3. Allow 2.5" of clearance on hinge side of refrigerator when installing next to a wall where handle may make contact.
- 4. Allow 2" minimum clearance at rear for proper air circulation and water/electrical connections. Allow a 3/8" minimum clearance at sides and top for ease of installation.
- 5. Ensure each door and entryway in the home is wide enough for the refrigerator to be moved through easily.

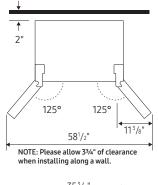
For optimal usage and ability to open refrigerator doors completely, do not install next to a wall.

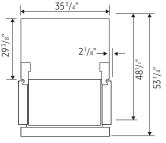
Please note: The following dimension and cutout information is for planning purposes only. For complete installation details, consult manual packed with product, or download manual online at samsung.com.



Dimensions







Total Capacity: 29.8 cu. ft.

Refrigerator: 20.8 cu. ft.

- 4 Tempered Glass Spill-Proof Shelves
- 2 Clear Drawers, Including Crisper+
- 2 Large Pantry Drawers
- 8 Door Bins Right: 1 Gallon Bin, 3 Regular Bins Left: 4 Regular Bins
- Surface Lighting

Freezer: 9.0 cu. ft.

- Dual Ice Maker in Freezer (Cubed Ice AND Ice Bites)
- Ice Bucket with Cover and 1 Scoop
- Produces up to 5.3 lbs ice/day, stores up to 9.9 lbs
- High Efficiency LED Lighting

Accessories

Water Filter: HAF-QIN

Warranty

One (1) Year Parts and Labor on Refrigerator Five (5) Years Parts and Labor on Sealed Refrigeration System Only* Ten (10) Years Parts and Five (5) Years Labor on Digital Inverter Compressor ressor, evaporator, condenser, drier and connecting tubing.

Product Dimensions

Dimensions (WxHxD with hinges and doors): 35³/₄" x 70" x 34¹/₄"

Dimensions (WxHxD without hinges and door): 35³/₄" x 68⁷/₈" x 29³/₈"

Shipping Dimensions (WxHxD)

Dimensions: 38¹/₄" x 75³/₄" x 36¹/₄"

Color	Model #	UPC Code	Product & Shipping Weight (lbs)	
Custom Panel-Ready with Charcoal Glass Family Hub™ Panel	RF30BB6900AC	88727662443		352.7
Custom Panel-Ready with White Glass Family Hub™ Panel	RF30BB6900AW	88727663993	32 328.5	352.7
White Glass Top and Family Hub [™] Panels with Matte Gray Glass Bottom Panel	RF30BB69006M	88727663992	25 346.1	370.4

Actual color may vary. Design, specifications, and color availability are subject to change without notice. Non-metric weights and measurements are approximate.

©2024 Samsung Electronics America, Inc., 85 Challenger Road, Ridgefield Park, NJ 07660. Tel: 800-SAMSUNG. samsung.com. Samsung is a registered trademark of Samsung Electronics Co., Ltd.