

COREtec Pro Premium VV968

Product Specifications

Style Number VV968

 Construction
 Solid Polymer Core

 Edge Profile
 Enhanced Painted Bevel

Nominal Dimensions 9" wide, 72" long

	US Units	Metric Units
Actual Product Width	9.06"	23 cm
Actual Product Length	72.83"	185 cm
Wear Layer Thickness	20 mil (0.02")	0.5 mm
Overall Product Thickness	0.255"	6.5 mm
Core Thickness	0.209"	5.3 mm
Attached Underlayment	Attached Cork	
Attached Underlayment	0.047"	1.2 mm
Thickness		
Installation Methods	Floating or Direct Glue	
Profile	Angle/Tap	
Country of Origin	Imported	
Packaging		

27.48 sq ft

63.27 lbs

44 boxes

6 pcs



Colors

Area per Box


Pieces per Box

Weight per Box

Boxes per Pallet







2.55 sq m

28.69 kg



Performance

Residual Indentation (ASTM F1914)

Resistance to Heat (ASTM F1514)

Resistance to Light (ASTM F1515)

Resistance to Chemicals (ASTM F925)

Rediant Panel (ASTM E648)

Slip Resistance (ASTM D2047)

ADA compliant

Test Reports may be included or listed by the manufacturing/inventory style number as opposed to the noted selling style number.

COREtec Pro Premium VV968

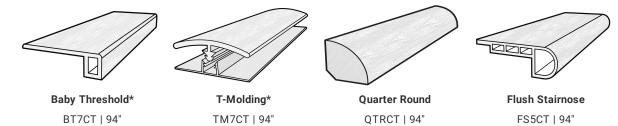


Warranties

USF Lifetime

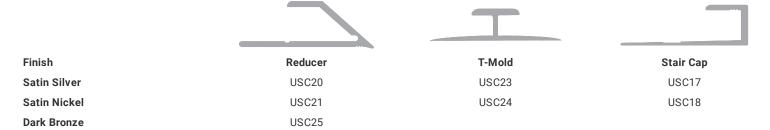
USF 15 Year Heavy Commercial

Coordinating Trim



*Packaged with molding track

Coordinating Metal Trim



Installation Range

Profile Size	Installation Range
3.5mm	1.5mm to 3.5mm heights
5.5mm	3.6mm to 5.5mm heights
8mm	6mm to 8mm heights

Stair Tread

Stair Tread 03Z70 | 48"