SANSUNG

Bespoke 8900 Series Laundry

Available in Silver Steel, Brushed Navy and Forest Green

Product Guide











Table of Contents

WF53BB8900 - Front Load Washer		DVE53BB8900 - Electric Dryer DVG53BB8900 - Gas Dryer	
Product Overview		Product Overview	
Product Overview	4	Product Overview	29
Carousel Image Order	5	Carousel Image Order	30
Product Messaging		Product Messaging	
Features and Benefits	9	Features and Benefits	37
Lifestyle Images	18	Product Specs	
Product Specs		Related Products and Accessories	46
Related Products and Accessories	22	Spec Sheets	47
Spec Sheet	23	User Manual and Warranty	49
Energy Guide	24	Feature Icons	51
User Manual and Warranty	25		51
Feature Icons	27		

DV53BB8900HDA2 - Heat Pump Dryer

Product Overview
Product Overview
Carousel Image Order
Product Messaging
Features and Benefits
Product Specs
Related Products and Accessories
Spec Sheets
User Manual and Warranty
Feature Icons



WF53BB8900AT WF53BB8900AD WF53BB8900AG

Bespoke 5.3 cu. ft. Ultra Capacity Front Load Washer with Al OptiWash[™] and Auto Dispense



Product Overview

Product Title

Bespoke 5.3 cu. ft. Ultra Capacity Front Load Washer with AI OptiWash[™] and Auto Dispense

Product Description (431 Characters)

Samsung's Bespoke 5.3 cu. ft. Ultra Capacity Front Load Washer has a sleek, flat-panel design, comes in new premium colors, and is equipped with smart features that simplify your laundry experience. It has our AI OptiWash[™], which senses soil levels and automatically adjusts time and detergent^{*} for a worry-free wash, and Auto Dispense, which conveniently stores and automatically dispenses up to 32 loads of detergent and softener.

*Based on AI-created algorithm.

Easy Ads Links

Silver Steel Washer: https://dam.gettyimages.com/p/z0c3461/digital-appliances?o=AND&q=WF53BB8900AT Brushed Navy Washer: https://dam.gettyimages.com/p/z0c3461/digital-appliances?o=AND&q=WF53BB8900AD **Forest Green Washer:** https://dam.gettyimages.com/p/z0c3461/digital-appliances?o=AND&q=WF53BB8900AG

Available Colors



Silver Steel Model Number: WF53BB8900AT UPC: 887276652269



Brushed Navy Model Number: WF53BB8900AD UPC: 887276652252



Forest Green UPC: 887276711881





Model Number: WF53BB8900AG

Carousel Image Order WF53BB8900AT














Carousel Image Order WF53BB8900AD







6







Carousel Image Order WF53BB8900AG













WF53BB8900AT WF53BB8900AD WF53BB8900AG

Bespoke 5.3 cu. ft. Ultra Capacity Front Load Washer with Al OptiWash[™] and Auto Dispense



Features and Benefits: WF53BB8900*


Headline	Feature Name	Long Body Copy	Short Body Copy	Associated Image
Bespoke design, intelligent wash	N/A	Laundry reimagined with a clean, flat-panel design and AI-powered features that simplify your cleaning routine. Choose from a variety of premium colors to create a laundry space that fits your style.	Flat-panel design, AI- powered features, and a variety of premium colors.	
Industry's largest capacity in its class* *As compared to 27" wide front load washers.	5.3 cu. ft. Ultra Capacity	Ultra Capacity lets you wash more items in a single load, meaning fewer loads, less time in the laundry room, and more time doing the things you love.	Fewer loads, less time in the laundry room.	<image/>
Automatic dirt sensing	Al OptiWash [™]	AI OptiWash [™] takes the guesswork out of cycle selection by automatically detecting what's in the load and how dirty clothes are, and adjusting wash time and detergent as needed during the cycle.* *To prevent wear, wash like fabrics together. Based on AI-created algorithm.	Automatic soil and fabric detection [*] for better cleaning. *To prevent wear, wash like fabrics together. Based on AI-created algorithm.	step 5 step 3 step 5 step 3 step 1 step 2 step 1 step 4 Step 1 step 4



Headline	Feature Name	Long Body Copy	Short Body Copy	Associated Image
Skip adding detergent	Auto Dispense System	Skip adding detergent each time with our Auto Dispense System, which conveniently stores and automatically dispenses up to 32 loads of detergent and softener.	Conveniently stores and dispenses up to 32 loads of detergent and softener.	<image/> <image/> <image/> <image/> <image/> <image/> <image/> <image/> <image/>
Wash a full load in just 28 minutes* *Based on using Super Speed cycle with an 8lb load.	Super Speed Wash	Wash a full load in just 28 minutes [*] without sacrificing cleaning performance, and achieve a complete wash and dry in under an hour when paired with a Super Speed Dryer. *Based on using Super Speed cycle with an 8lb load.	Powerful cleaning in just 28 minutes [*] and achieve a complete wash and dry in under an hour with an added Super Speed Dryer. *Based on using Super Speed cycle with an 8lb load.	Pry In 30 million of the second secon
Make your laundry routine more simple	AI Smart Dial	Samsung's easy to use, AI Smart Dial simplifies your washer's control panel, learns and recommends your favorite cycles,* and allows you to customize your cycle list, making laundry day a breeze. *AI Smart Dial makes recommendations within 30 days of use based on cycle selections, time selected, and other factors.	Samsung's easy to use, AI Smart Dial simplifies your washer's control panel and makes laundry day a breeze.	Image: Sector Secto



Headline	Feature Name	Long Body Copy	Short Body Copy	Associated Image
Controls within reach	MultiControl™	Eliminate the long reach and control your dryer right from your washer when the units are stacked.* *Use of this feature requires a stacked AI Smart Dial washer and dryer and Bespoke Stacking & MultiControl [™] Combo Kit (SKK-9MC*), which is sold separately.	Control your dryer right from your washer when the units are stacked.* *Use of this feature requires a stacked AI Smart Dial washer and dryer and Bespoke Stacking & MultiControl [™] Combo Kit (SKK-9MC*), which is sold separately.	
N/A	ENERGY STAR®Most Efficient	Our washers are recognized by the EPA in delivering cutting edge energy efficiency along with the latest in technological innovation.* *Visit www.energystar.gov for more information on ENERGY STAR® guidelines.	Recognized for delivering cutting edge energy efficiency and innovation.* *Visit www.energystar.gov for more information on ENERGY STAR® guidelines.	<image/> <image/>
Space-saving design	Shallow Closet-Depth Fit* *Designed to fit a 38" installation depth.	Perfect for any laundry space, this washer has a shallower depth for easy closet installation,* without sacrificing capacity. *Designed to fit a 38" installation depth.	A shallower depth allows for easy closet installation [*] without sacrificing capacity. *Designed to fit a 38" installation depth.	Shallow Depth



Headline	Feature Name	Long Body Copy	Short Body Copy	Associated Image
Fits any space	Flexible Installation	Install your washer and dryer stacked or side by side to fit any space.	Your choice, stacked or side by side.	
Control in the palm of your hand	Wi-Fi Connectivity	Wi-Fi connected so you can get end-of-cycle alerts, remotely start and stop your wash, schedule cycles on your time and more, right from your smartphone with the SmartThings App.* *Requires wireless network, Samsung account and SmartThings App. Available on Android and iOS devices.	Get end of cycle alerts, remotely start, schedule, and more from your smartphone with the SmartThings App.* *Requires wireless network, Samsung account and SmartThings App. Available on Android and iOS devices.	Image: Control to SmartThings Clothing Care Image: Clothing Care
Purchase with confidence	20-Year Motor Warranty	Purchase with confidence any Samsung Washer model with a Digital Inverter Motor and receive a 20 year warranty on the motor.* *20-year warranty limited to the Digital Inverter Motor of washers purchased on 7/1/2022 or later. Purchase receipt indicating purchase date required for a claim. Additional restrictions and limitations apply, see warranty for details.	Purchase with confidence any Samsung Washer model with a Digital Inverter Motor and receive a 20 year warranty on the motor.* *20-year warranty limited to the Digital Inverter Motor of washers purchased on 7/1/2022 or later. Purchase receipt indicating purchase date required for a claim. Additional restrictions and limitations apply, see warranty for details.	




12

Headline	Feature Name	Long Body Copy	Short Body Copy	Associated Image
Gently remove stains	Steam	The power of steam lets you gently remove stains without any time-consuming pretreatments. Steam is released from the drum so every item in the load is thoroughly saturated, ensuring a deep clean.	The power of steam lets you gently remove stains without any time- consuming pretreatments.	
Open the door to a fresher washer	Antimicrobial Technology	The inside of the washer is treated with antimicrobial technology to help keep it smelling fresh.* *Antimicrobial treatment is applied to the gasket and does not protect users or other items against bacteria, viruses, germs, or other disease organisms.	Keep the inside of your washer smelling fresh with antimicrobial technology.* *Antimicrobial treatment is applied to the gasket and does not protect users or other items against bacteria, viruses, germs, or other disease organisms.	
Keep your washer fresh	Self Clean+	Self Clean+ cleans the inside of your washer to keep it smelling fresh and will also remind you every 40 wash cycles when it is time for a cleaning.	Self Clean+ cleans the inside of your washer and will remind you every 40 cycles when it is time for a cleaning.	



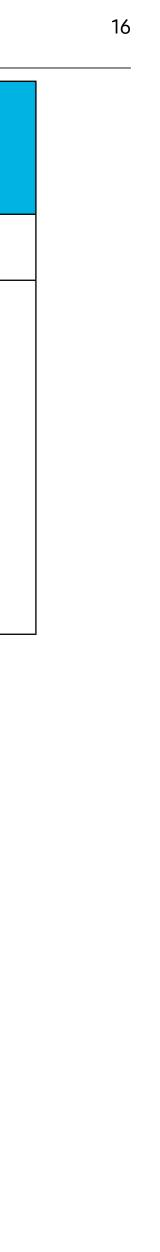
Headline	Feature Name	Long Body Copy	Short Body Copy	Associated Image
Beautiful design, built to last	Premium Tempered Glass Door	Made with a more scratch-resistant, flat tempered glass, our premium design door combines an upscale look with a durable finish.	A more scratch-resistant tempered glass door combines an upscale look with a durable finish.	
Quiet washing anytime, any place	Vibration Reduction Technology+	Do your laundry in peace. Our innovative Vibration Reduction Technology+ reduces noise and vibration and creates a quiet washing experience.	Reduces noise and vibration for quiet washing.	<image/>
N/A	Swirl+ Drum Interior	The improved drum pattern draws out more water during the rinse cycle and helps prevent clothes from snagging during the wash.	Improved drum pattern draws out water more quickly and helps prevent snags.	



Headline	Feature Name	Long Body Copy	Short Body Copy	Associated Image
Put an end to stray socks	Internal Drum Light	An internal drum light lets you see the contents of your washer more clearly, meaning fewer missed socks or small items.	An internal drum light lets you see the contents of your washer more clearly.	
Easier use, for everyone	ADA Compliant	With use of a Samsung Riser, [*] your washer or dryer is compliant with the Americans with Disabilities Act (ADA), making loading and unloading much easier. *ADA Compliant when using 27" wide riser. (Riser model codes: WE272NV, WE272NW, WE272NC)	Designed for easy use for everyone.* *ADA Compliant when using 27" wide riser. (Riser model codes: WE272NV, WE272NW, WE272NC)	
Perfect pair	Matching Dryer	Samsung washers and dryers team up to make light work of laundry day.	N/A	




Н	eadline Feature Name	Long Body Copy	Short Body Copy	Associated Image
N/A	Matching Accessories	Round out your laundry setup with a matching pedestal, riser, and more.	N/A	



WF53BB8900AT WF53BB8900AD WF53BB8900AG

Bespoke 5.3 cu. ft. Ultra Capacity Front Load Washer with AI OptiWash[™] and Auto Dispense

Lifestyle Images Silver Steel Pair










Lifestyle Images Brushed Navy Pair







Lifestyle Images Forest Green Pair











WF53BB8900AT WF53BB8900AD WF53BB8900AG

Bespoke 5.3 cu. ft. Ultra Capacity Front Load Washer with AI OptiWash[™] and Auto Dispense

Related Products and Accessories

Bespoke Dryer Series	Bespoke Pedestal	Bespoke Stacking & MultiControl™ Combo Kit
DVE53BB8900T DVG53BB8900T DVE53BB8900D DVG53BB8900D DVE53BB8900G DVG53BB8900G	WE502NT WE502ND WE502NG	SKK-9MCT SKK-9MCD SKK-9MCG



Spec Sheet

WF53BB8900

Bespoke 5.3 cu. ft. Ultra Capacity Front Load Washer with AI OptiWash[™] and Auto Dispense



Features

 Bespoke Design • 5.3 cu. ft. Ultra Capacity • Al OptiWash™ Auto Dispense System Super Speed Wash AI Smart Dial

- MultiControl[™] • ENERGY STAR® Most Efficient
- Shallow Closet-Depth Fit¹
- Flexible Installation
- Wi-Fi Connectivity² Steam
- Antimicrobial Technology³
- Self Clean+ • Premium Tempered Glass Door
- Vibration Reduction Technology+
- Swirl+ Drum Interior Internal Drum Light
- ADA Compliant⁴
- 1200 RPM Maximum Spin Speed Direct Drive Motor
- 25 Total Washing Cycles
- 18 Options

Convenience

 Child Lock • Dispenser Trays: Main Wash, Bleach, Auto Detergent, Auto Softener

Ratings

annia 2022

CEE Tier 3 IMEF = 3.1

IWF = 2.9 . 103 kWh/yr

Electrical Requirements 120 V / 60 Hz 15 Amps

Washer Spec Sheet - page 1



Specifications 25 Total Washing Cycles: Normal, Al OptiWash, Heavy Duty, Bedding, Permanent Press, Delicates, Activewear, Wool,

Towels, Eco Cold, Rinse + Spin, Self Clean+, Small Load, Colors, Spin Only, Outdoor, Denim, Super Speed. Steam Sanitize, Steam Allergen, Steam Normal, Power Steam, Steam Whites, Steam Bulky, Power Rinse

18 Additional Washing Options:

Presoak, Extra Rinse, My Cycles, Delay End, Smart Control, Super Speed, Drum Light, Dose per Wash, Dose per Rinse, Child Lock, Detergent Concentration Level. Softener Concentration Level, AI Pattern, Alarm, Calibration, Wi-Fi, Language, Factory Reset

5 Temperature Settings: Extra Hot, Hot, Warm, Cold, Tap Cold


7 Spin Settings:

Extra High, High, Medium, Low, Extra Low, No Spin, No Drain

Washer	Model #	UPC Code			
Silver Steel	WF53BB8900AT	887276652269			
Brushed Navy	WF53BB8900AD	887276652252			
Forest Green	WF53BB8900AG	887276711881			
Matching Electric Dryer					
Silver Steel	DVE53BB8900T	887276657264			
Brushed Navy	DVE53BB8900D	887276657257			
Forest Green	DVE53BB8900G	887276711645			
Matching Gas Dryer					
Silver Steel	DVG53BB8900T	887276657325			

Brushed Navy DVG53BB8900D 887276657318 DVG53BB8900G 887276711669 orest Green

Supports for 7 or later for Finite Indexts, samising small times upp available in upp sole and tay store.
³ Antimicrobial treatment does not protect users or other items against bacteria; viruses, germs, or other disease organisms.
⁴ADA Compliant when using 27" wide riser. (Riser model codes: WE272NV, WE272NW, WE272NC)



SAMSUNG

5 Soil Settings: Extra Heavy, Heavy, Normal, Light, Extra Light

Warranty One (1) Year Parts and Labor Three (3) Years Stainless Tub Part (Part Only) Twenty (20) Years; Washing DIT (Digital Inverter Motor) Motor Part (Part Only)

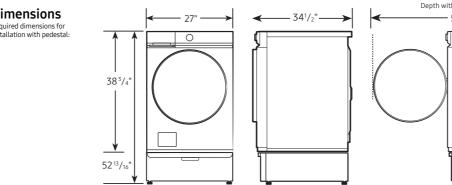
Product Dimensions & Weight (WxHxD) Dimensions: 27" x 38³/₄" x 34¹/₂" Weight: 227.1 lbs

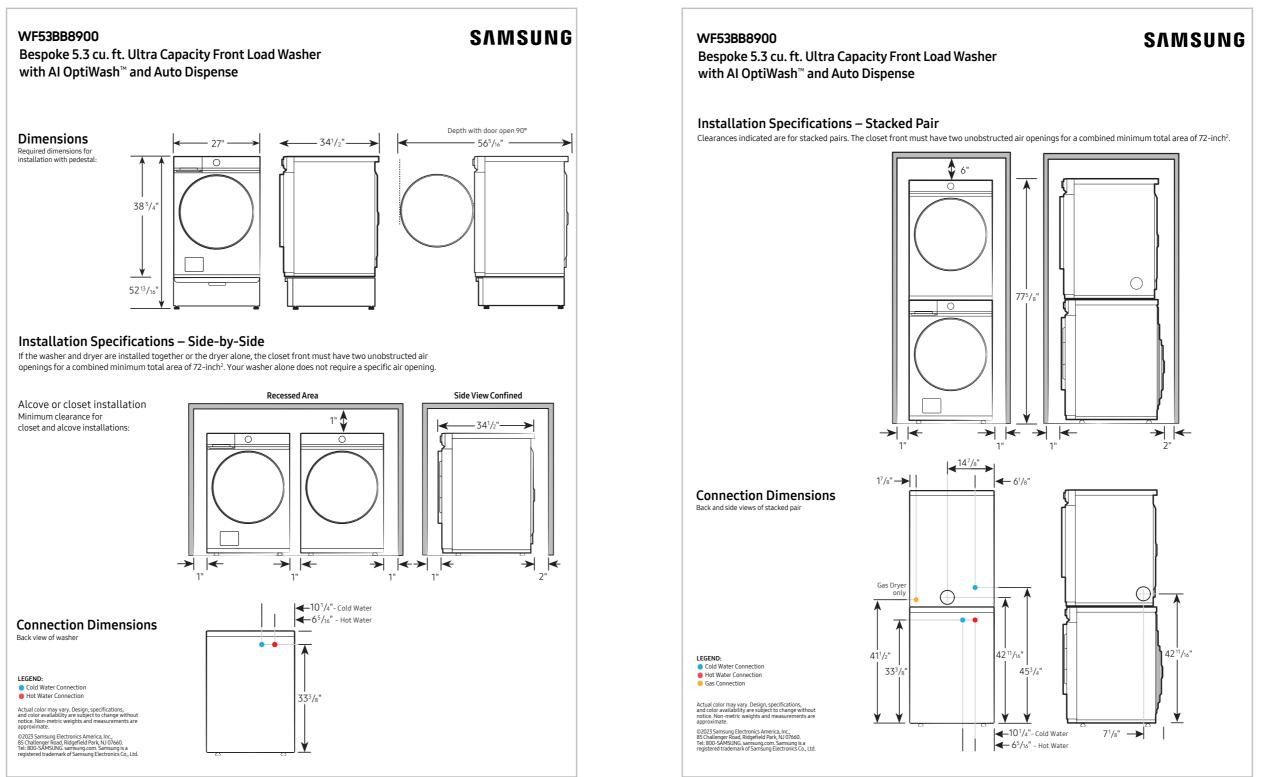
Shipping Dimensions & Weight (WxHxD) Dimensions: 29³/₈" x 42¹⁵/₁₆" x 36¹/₄" Weight: 233.7 lbs

Optional Accessories Model # UPC Code Silver Steel Pedestal WE502NT 887276665283 Brushed Navy Pedestal WE502ND 887276665276 Forest Green Pedestal WE502NG 887276711676 Silver Steel Bespoke Stacking SKK-9MCT 887276667379 Brushed Navy Bespoke Stacking and MultiControl[™] Combo Kit SKK-9MCD 887276667362 Forest Green Bespoke Stacking and MultiControl[™] Combo Kit

Designed to fit a 38" installation depth. Requires wireless network, Samsung account and Samsung SmartThings App. The Samsung SmartThings App supports Android OS 4.0 (ICS) or later which is optimized for Samsung smartphones (Galaxy S and Galaxy Note series). This app also supports iOS 7 or later for iPhone models. Samsung SmartThings App available in App Store and Play Store.

WF53BB8900



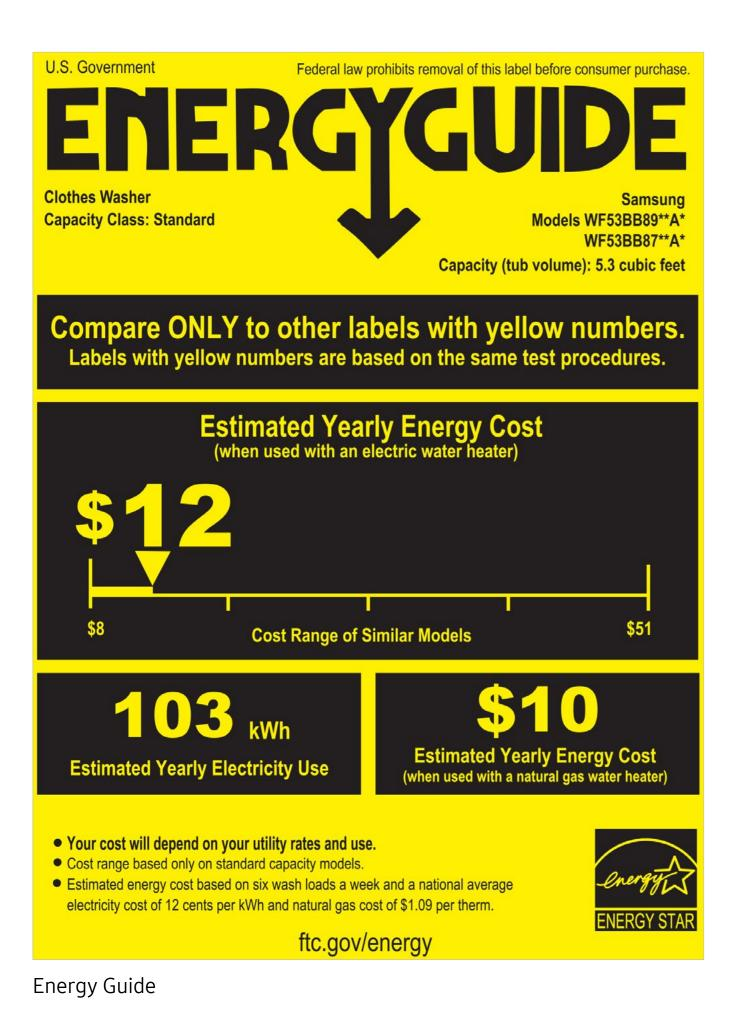


Washer Spec Sheet - page 2

Washer Spec Sheet - page 3

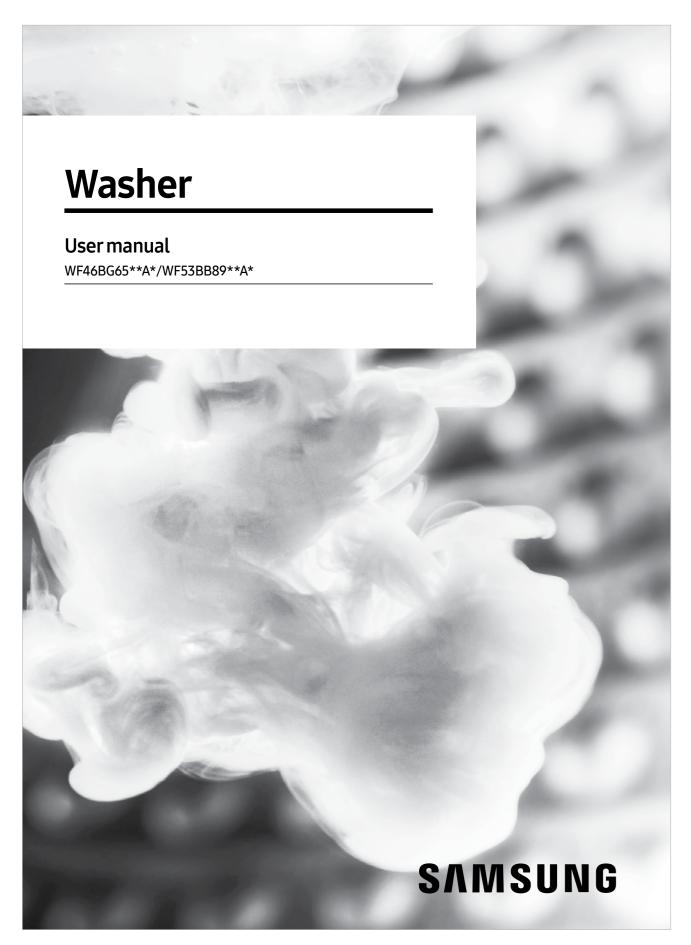


Energy Guide





User Manual and Warranty



User Manual

LIMITED WARRANTY (U.S.A.) – SAMSUNG WASHER

Models: WF53BB8900AD WF53BB8900AT WF53BB8900AG

LIMITED WARRANTY TO ORIGINAL PURCHASER WITH PROOF OF PURCHASE

This SAMSUNG brand product, as supplied and distributed by SAMSUNG ELECTRONICS AMERICA, INC. (SAMSUNG) and delivered new, in the original carton to the original consumer purchaser, is warranted by SAMSUNG against manufacturing defects in materials or workmanship for the limited warranty period, starting from the date of original purchase, of:

One (1) year Parts and labor Three (3) years Stainless tub part (Part Only) Twenty (20) years; Washing DIT (Digital Inverter Motor) motor part (Part Only)

This limited warranty is valid only on products purchased and used in the United States that have been installed, operated, and maintained according to the instructions attached to or furnished with the product. To receive warranty service, the purchaser must contact SAMSUNG at the address or phone number provided below for problem determination and service procedures. Warranty service can only be performed by a SAMSUNG authorized service center. The original dated bill of sale must be presented upon request as proof of purchase to SAMSUNG or SAMSUNG's authorized service center to receive warranty service.

SAMSUNG will provide in-home service within the contiguous United States during the warranty period at no charge, subject to availability of SAMSUNG authorized servicers within the customer's geographic area. If in-home service is not available, SAMSUNG may elect, at its option, to provide transportation of the product to and from an authorized service center. If the product is located in an area where service by a SAMSUNG authorized servicer is not available, you may be responsible for a trip charge or require to bring the product to a SAMSUNG authorized service center for service.

To receive in-home service, product must be unobstructed and accessible to the service agent.

During the applicable warranty period, a product will be repaired, replaced, or the purchase price refunded, at the sole option of SAMSUNG. SAMSUNG may use new or reconditioned parts in repairing a product, or replace the product with a new or reconditioned product. Replacement parts and products are warranted for the remaining portion of the original product's warranty or ninety (90) days, whichever is longer. All replaced parts and products are the property of SAMSUNG and you must return them to SAMSUNG.

This limited warranty covers manufacturing defects in materials or workmanship encountered in normal household, noncommercial use of this product and shall not cover the following: damage that occurs in shipment, delivery, installation, and uses for which this product was not intended; damage caused by unauthorized modification or alteration of the product; product where the original factory serial numbers have been removed, defaced, changed in any way, or cannot be readily determined; cosmetic

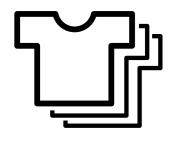
Warranty



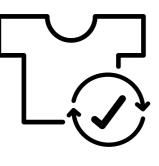
WF53BB8900AT WF53BB8900AD WF53BB8900AG

Bespoke 5.3 cu. ft. Ultra Capacity Front Load Washer with AI OptiWash[™] and Auto Dispense

Feature Icons



5.3 cu. ft. Ultra Capacity

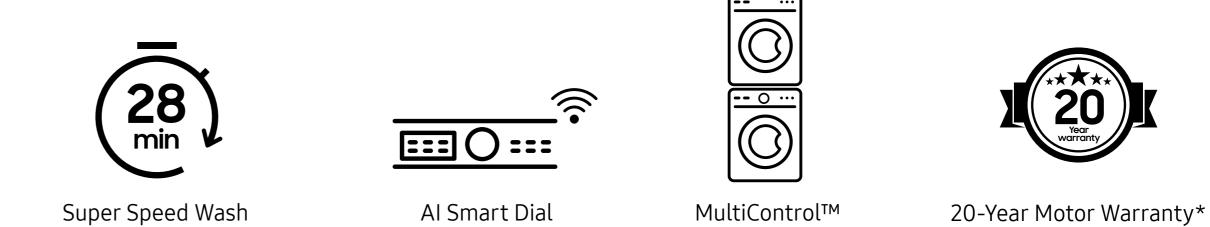






```
Auto Dispense System
```

*20-year warranty limited to the Digital Inverter Motor of washers purchased on 7/1/2022 or later. Purchase receipt indicating purchase date required for a claim. Additional restrictions and limitations apply, see warranty for details.





DVE53BB8900T / DVG53BB8900T DVE53BB8900D / DVG53BB8900D DVE53BB8900G / DVG53BB8900G

Bespoke 7.6 cu. ft. Ultra Capacity Electric Dryer with Al Optimal Dry and Super Speed Dry Bespoke 7.6 cu. ft. Ultra Capacity Gas Dryer with Al Optimal Dry and Super Speed Dry



Product Overview

Product Titles

DVE53BB8900 - Bespoke 7.6 cu. ft. Ultra Capacity Electric Dryer with AI Optimal Dry and Super Speed Dry DVG53BB8900 - Bespoke 7.6 cu. ft. Ultra Capacity Gas Dryer with AI Optimal Dry and Super Speed Dry

Electric Dryer Description (406 Characters)

Samsung's Bespoke Ultra Capacity Electric Dryer has a sleek, flat-panel design, comes in new premium colors, and is equipped with smart features that simplify your laundry experience. It has our AI Optimal Dry, which automatically chooses the best settings based on what you're drying,* to take the guesswork out of cycle selection, and Super Speed Dry, which optimally dries a full load in just 30 minutes.**

Gas Dryer Description (401 Characters)

Samsung's Bespoke Ultra Capacity Gas Dryer has a sleek, flat-panel design, comes in new premium colors, and is equipped with smart features that simplify your laundry experience. It has our AI Optimal Dry, which automatically chooses the best settings based on what you're drying,* to take the guesswork out of cycle selection, and Super Speed Dry, which optimally dries a full load in just 30 minutes.**

*Based on AI-created algorithm.**Based on 8lb D.O.E. standard load (50% cotton, 50% poly).

Easy Ads Links

Silver Steel Electric and Gas Dryer: https://dam.gettyimages.com/p/z0c3461/digital-appliances?o=AND&q=DV*53BB8900T Brushed Navy Electric and Gas Dryer: https://dam.gettyimages.com/p/z0c3461/digital-appliances?o=AND&q=DV*53BB8900D Forest Green Electric and Gas Dryer: https://dam.gettyimages.com/p/z0c3461/digital-appliances?o=AND&q=DV*53BB8900G

Available Colors



Silver Steel

Electric Dryer Model Number: DVE53BB8900T Electric Dryer UPC: 887276657264 Gas Dryer Model Number: DVG53BB8900T Gas Dryer UPC: 887276657325



Brushed Navy

Electric Dryer Model Number: DVE53BB8900D Electric Dryer UPC: 887276657257 Gas Dryer Model Number: DVG53BB8900D Gas Dryer UPC: 887276657318





Forest Green

Electric Dryer Model Number: DVE53BB8900G Electric Dryer UPC: 887276711645 Gas Dryer Model Number: DVG53BB8900G Gas Dryer UPC: 887276711669




Carousel Image Order Electric Dryer - DVE53BB8900T

















Carousel Image Order Gas Dryer - DVG53BB8900T















Carousel Image Order Electric Dryer - DVE53BB8900D

















Carousel Image Order Gas Dryer - DVG53BB8900D


















Carousel Image Order Electric Dryer - DVE53BB8900G



















Carousel Image Order Gas Dryer - DVG53BB8900G

















DVE53BB8900T / DVG53BB8900T DVE53BB8900D / DVG53BB8900D DVE53BB8900G / DVG53BB8900G

Bespoke 7.6 cu. ft. Ultra Capacity Electric Dryer with Al Optimal Dry and Super Speed Dry Bespoke 7.6 cu. ft. Ultra Capacity Gas Dryer with Al Optimal Dry and Super Speed Dry



Features and Benefits: DVE(G)53BB8900*

Headline	Feature Name	Long Body Copy	Short Body Copy	Associated Image
Bespoke design, intelligent dry	N/A	Laundry reimagined with a clean, flat-panel design and AI-powered features that simplify your cleaning routine. Choose from a variety of premium colors to create a laundry space that fits your style.	Flat-panel design, AI- powered features, and a variety of premium colors.	
Drying, simplified	AI Optimal Dry	Our AI Optimal Dry cycle automatically chooses the best time and temperature settings based on what you're drying,* taking guesswork out of cycle selection. *Based on AI-created algorithm.	Automatically chooses the best settings based on what you're drying.* *Based on AI-created algorithm.	<image/>
Dry a full load in 30 minutes* *Based on 8lb D.O.E. standard load (50% cotton, 50% poly).	Super Speed Dry	Dry a full load in just 30 minutes [*] and achieve a complete wash and dry in under an hour with an added Super Speed Washer. *Based on 8lb D.O.E. standard load (50% cotton, 50% poly).	Dry in just 30 minutes* and achieve a complete wash and dry in under an hour with an added Super Speed Washer. *Based on 8lb D.O.E. standard load (50% cotton, 50% poly).	Pry In 30 This Iess than one hour





Headline	Feature Name	Long Body Copy	Short Body Copy	Associated Image
Make your laundry routine more simple	AI Smart Dial	Samsung's easy to use, AI Smart Dial simplifies your dryer's control panel, learns and recommends your favorite cycles,* and allows you to customize your cycle list, making laundry day a breeze. *AI Smart Dial makes recommendations within 30 days of use based on cycle selections, time selected, and other factors.	Samsung's easy to use, AI Smart Dial simplifies your dryer's control panel and makes laundry day a breeze.	Image: Second secon
Controls within reach	MultiControl™	Eliminate the long reach and control your dryer right from your washer when the units are stacked.* *Use of this feature requires a stacked AI Smart Dial washer and dryer and Bespoke Stacking & MultiControl [™] Combo Kit (SKK-9MC*), which is sold separately.	Control your dryer right from your washer when the units are stacked.* *Use of this feature requires a stacked AI Smart Dial washer and dryer and Bespoke Stacking & MultiControl [™] Combo Kit (SKK-9MC*), which is sold separately.	
Freshen up clothes	Steam Sanitize+	Our Steam Sanitize+ cycle removes 95% of pollen [*] from fabric, while Multi-Steam refreshes clothing and relaxes light wrinkles. *Testing based on Samsung internal protocols. Results provided to and interpreted by Intertek. Individual results may vary.	Removes 95% of pollen from fabric,* relaxes light wrinkles, and refreshes clothing. *Testing based on Samsung internal protocols. Results provided to and interpreted by Intertek. Individual results may vary.	ODOR Refresh Cycle WRINKLES WRINKLES WRINKLES WRINKLES WRINKLES WRINKLES WRINKLES KITISTATIC ANTISTATIC ANTISTATIC ANTISTATIC ANTISTATIC





Headline	Feature Name	Long Body Copy	Short Body Copy	Associated Image
N/A	ENERGY STAR [®] Certified	ENERGY STAR [®] Certified, [*] so you use less energy without sacrificing performance or functionality. *Visit www.energystar.gov for more information on ENERGY STAR [®] guidelines.	Eco-friendly and energy- efficient.	
Space-saving design	Shallow Closet-Depth Fit* *Designed to fit a 38" installation depth.	Perfect for any laundry space, this dryer has a shallower depth for easy closet installation,* without sacrificing capacity. *Designed to fit a 38" installation depth.	A shallower depth allows for easy closet installation [*] without sacrificing capacity. *Designed to fit a 38" installation depth.	Shallovy Depth C
Fits any space	Flexible Installation	Install your washer and dryer stacked or side by side to fit any space.	Your choice, stacked or side by side.	





Headline	Feature Name	Long Body Copy	Short Body Copy	Associated Image
Control in the palm of your hand	Wi-Fi Connectivity	Wi-Fi connected so you can get end-of-cycle alerts, remotely start and stop your dryer, schedule cycles on your time, and more right from your smartphone with the SmartThings App.* *Requires wireless network, Samsung account and SmartThings App. The Samsung SmartThings App supports Android OS 4.0 (ICS) or later which is optimized for Samsung smartphones (Galaxy S and Galaxy Note series). This app also supports iOS 7 or later for iPhone models. SmartThings App available in App Store and Play Store. Only monitoring enabled on Gas Dryers for safety reasons.	Get end of cycle alerts, remotely start, schedule and more from your smartphone with the SmartThings App.* *Requires wireless network, Samsung account and SmartThings App. The Samsung SmartThings App supports Android OS 4.0 (ICS) or later which is optimized for Samsung smartphones (Galaxy S and Galaxy Note series). This app also supports iOS 7 or later for iPhone models. SmartThings App available in App Store and Play Store. Only monitoring enabled on Gas Dryers for safety reasons.	Image: Simple Clothing Care Welcome to SmartThings Clothing Care Welcome to SmartThings Clothing Care Image: Clothing Cl
Worry-free drying	Sensor Dry	Automatically optimizes the time and temperature of your drying cycle to protect your clothes from heat damage, while avoiding excess energy use.	Helps prevent overdrying for optimal fabric care.	Rentors Monitors Monitors
Dry more items in a single load	7.6 cu. ft. Ultra Capacity	Fewer loads, less time in the laundry room, and more time doing the things you love.	Fewer loads, less time in the laundry room.	



40


Headline	Feature Name	Long Body Copy	Short Body Copy	Associated Image
Cleaner, safer vents	Vent Sensor	A sensor continuously monitors the condition of your dryer's air duct to make sure it's running safely and efficiently. Plus, automatic alerts let you know when it's time to clean your air duct or check for obstructions so performance stays at its peak.	Continuously monitors the condition of your dryer's air duct to make sure it's running safely and efficiently.	Check the lint filter or vent condition
Stop the fluff	Lint Filter Indicator	Worry less about lint or fluff blocking the dryer's air intake. The control panel provides a helpful reminder to clean the filter to keep your dryer running smoothly.	The control panel lets you know when it's time to clean the filter.	Hello! Clean filter before use
Materials that last	Stainless Steel Drum	Keep your dryer looking like new with a durable stainless steel drum that helps prevent nicks and scratches.	A durable stainless steel drum helps prevent nicks and scratches.	Lasting Lasting Lasting



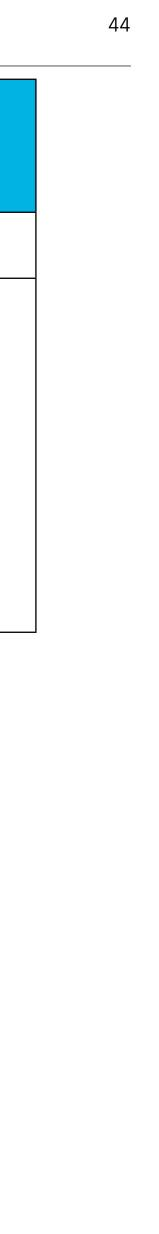
Headline	Feature Name	Long Body Copy	Short Body Copy	Associated Image
Beautiful design, built to last	Premium Tempered Glass Door	Made with a more scratch-resistant, flat tempered glass, our premium design door combines an upscale look with a durable finish.	A more scratch-resistant tempered glass door combines an upscale look with a durable finish.	
Put an end to stray socks	Internal Drum Light	An internal drum light lets you see the contents of your dryer more clearly, meaning fewer missed socks or small items.	An internal drum light lets you see the contents of your dryer more clearly.	
N/A	Drying Rack	The included drying rack provides a perfect place to gently dry delicate items, sweaters and footwear.	The included drying rack provides a perfect place to gently dry delicate items.	



Headline	Feature Name	Long Body Copy	Short Body Copy	Associated Image
Flexible opening	Reversible Dryer Door	Choose which way your dryer door opens to better suit your laundry room layout.	Choose which way your dryer door opens.	
Easier use, for everyone	ADA Compliant	With use of a Samsung Riser, [*] your washer or dryer is compliant with the Americans with Disabilities Act (ADA), making loading and unloading much easier. *ADA Compliant when using 27" wide riser. (Riser model codes: WE272NV, WE272NW, WE272NC)	Designed for easy use for everyone.* *ADA Compliant when using 27" wide riser. (Riser model codes: WE272NV, WE272NW, WE272NC)	
Perfect pair	Matching Washer	Samsung washers and dryers team up to make light work of laundry day.	N/A	



Headline	Feature Name	Long Body Copy	Short Body Copy	Associated Image
N/A	Matching Accessories	Round out your laundry setup with a matching pedestal, riser, and more.	N/A	





DVE53BB8900T / DVG53BB8900T DVE53BB8900D / DVG53BB8900D DVE53BB8900G / DVG53BB8900G

Bespoke 7.6 cu. ft. Ultra Capacity Electric Dryer with Al Optimal Dry and Super Speed Dry Bespoke 7.6 cu. ft. Ultra Capacity Gas Dryer with Al Optimal Dry and Super Speed Dry

Related Products and Accessories

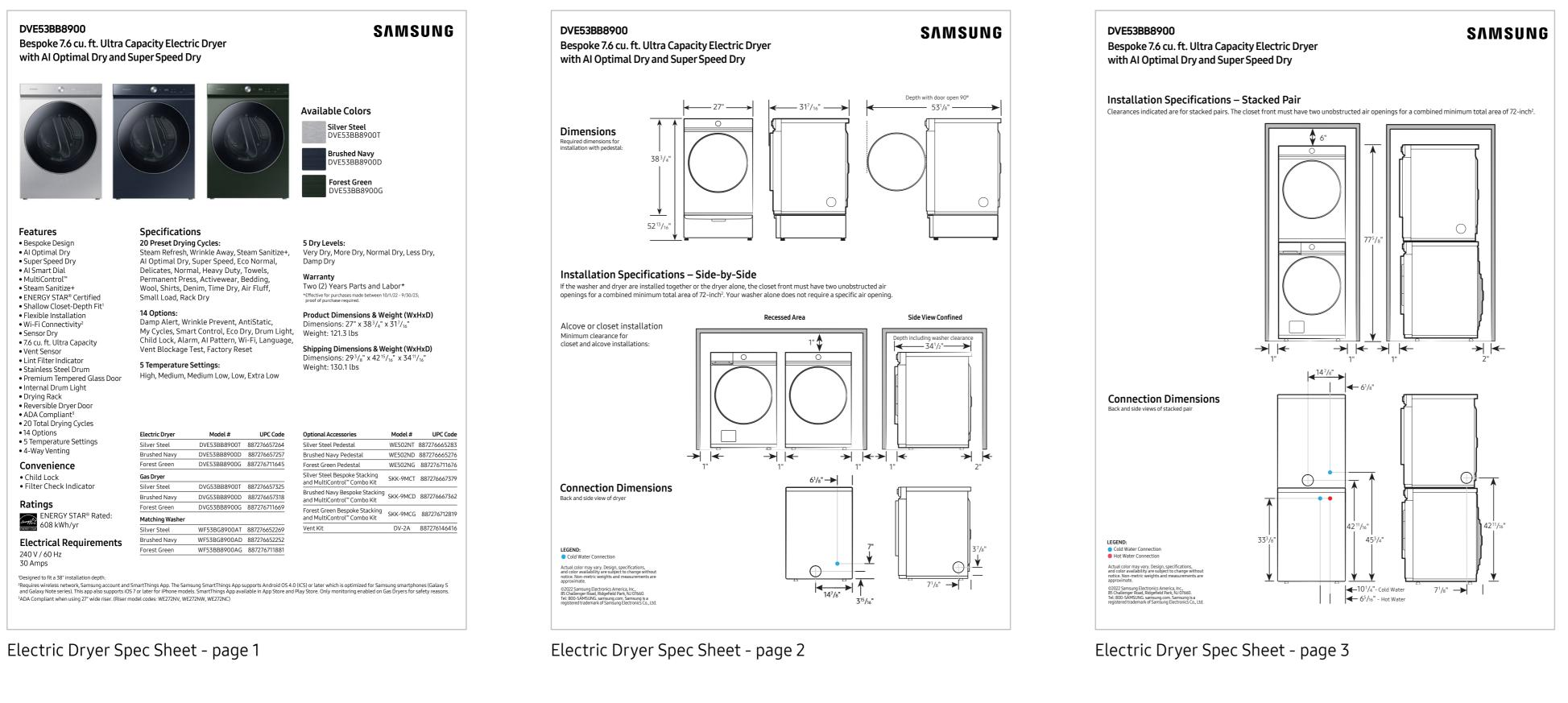
Bespoke Washer Series	Bespoke Pedestal	Bespoke Stacking & MultiControl™ Combo Kit	Gas to Propane Converter Kit	
WF53BB8900AT WF53BB8900AD WF53BB8900AG	WE502NT WE502ND WE502NG	SKK-9MCT SKK-9MCD SKK-9MCG	LPKIT-4	DV-2

Side Vent Kit

/-2A

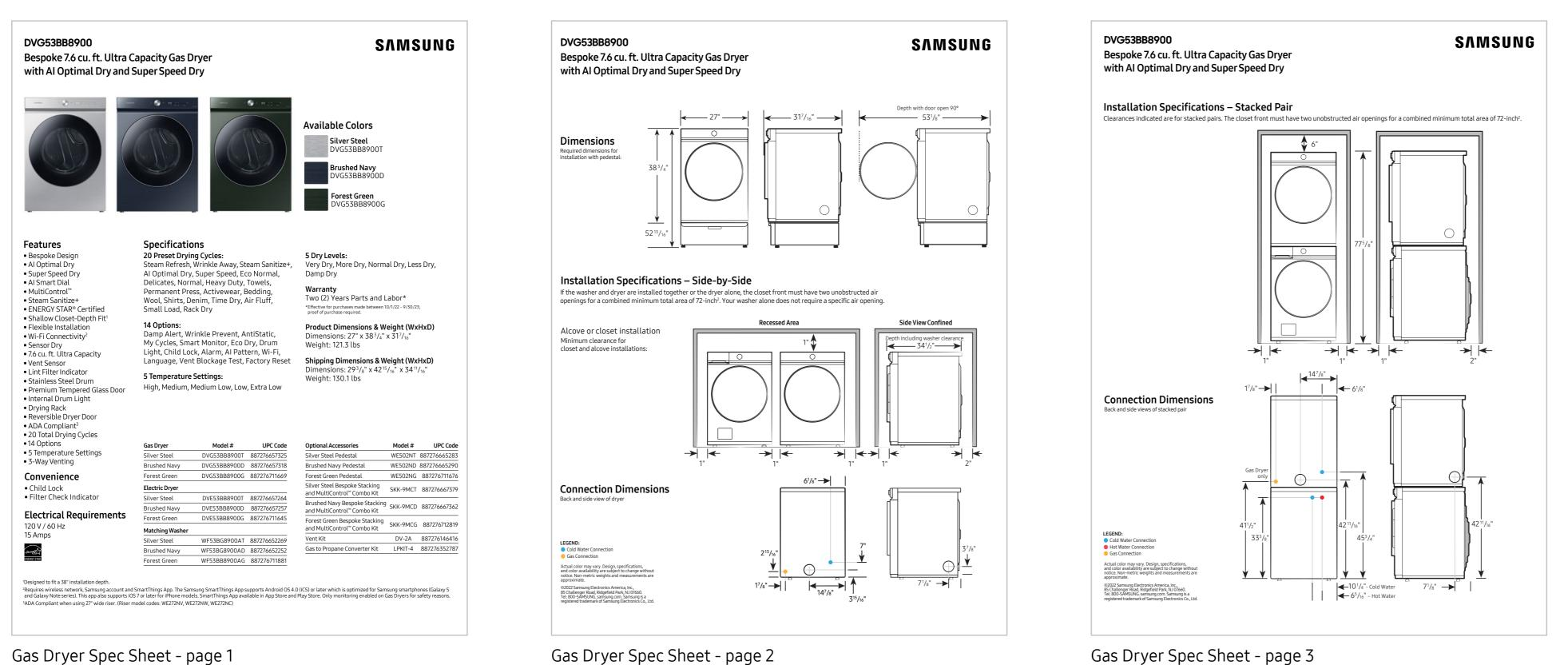


Spec Sheet





Spec Sheet

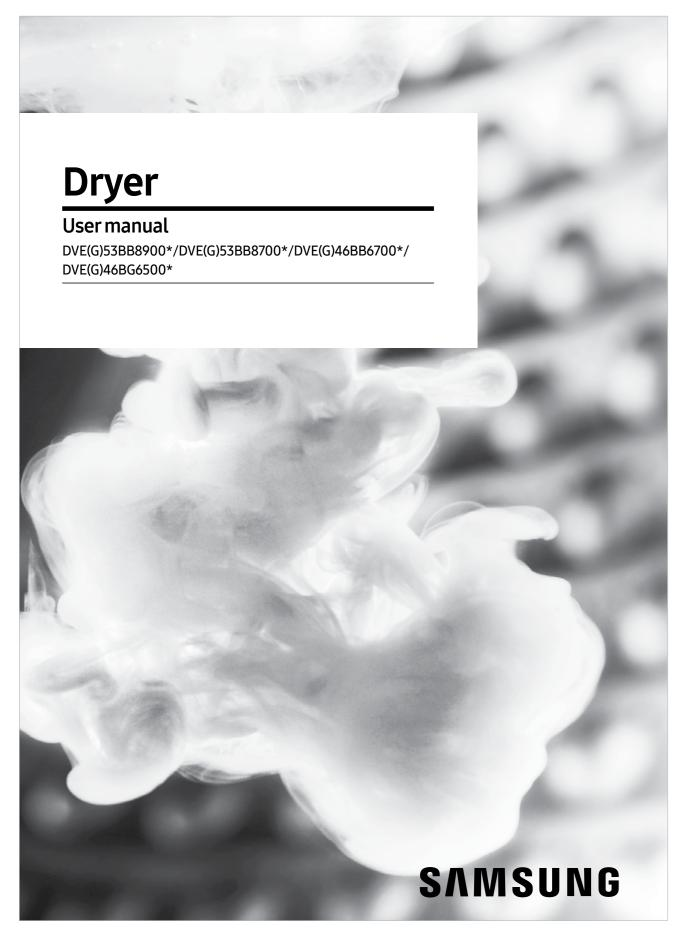


Gas Dryer Spec Sheet - page 2

Gas Dryer Spec Sheet - page 3



User Manual and Warranty



User Manual - Electric and Gas Dryers

LIMITED WARRANTY (U.S.A.) - SAMSUNG DRYER

Models: DVE(G)53BB8900T DVE(G)53BB8900D DVE(G)53BB8900G

LIMITED WARRANTY TO ORIGINAL PURCHASER WITH PROOF OF PURCHASE

This SAMSUNG brand product, as supplied and distributed by SAMSUNG ELECTRONICS AMERICA INC. (SAMSUNG) and delivered new, in the original carton to the original consumer purchaser, is warranted by SAMSUNG against manufacturing defects in materials or workmanship for the limited warranty period, starting from the date of original purchase, of:

One (1) Year Parts and Labor

This limited warranty is valid only on products purchased and used in the United States that have been installed, operated, and maintained according to the instructions attached to or furnished with the product. To receive warranty service, the purchaser must contact SAMSUNG at the address or phone number provided below for problem determination and service procedures. Warranty service can only be performed by a SAMSUNG authorized service center. The original dated bill of sale must be presented upon request as proof of purchase to SAMSUNG or SAMSUNG's authorized service center to receive warranty service.

SAMSUNG will provide in-home service within the contiguous United States during the warranty period at no charge, subject to availability of SAMSUNG authorized servicers within the customer's geographic area. If in-home service is not available, SAMSUNG may elect, at its option, to provide transportation of the product to and from an authorized service center. If the product is located in an area where service by a SAMSUNG authorized servicer is not available, you may be responsible for a trip charge or required to bring the product to a SAMSUNG authorized service.

To receive in-home service, product must be unobstructed and accessible to the service agent.

During the applicable warranty period, a product will be repaired, replaced, or the purchase price refunded, at the sole option of SAMSUNG. SAMSUNG may use new or reconditioned parts in repairing a product, or replace the product with a new or reconditioned product. Replacement parts and products are warranted for the remaining portion of the original product's warranty or ninety (90) days, whichever is longer. All replaced parts and products are the property of SAMSUNG and you must return them to SAMSUNG.

Warranty - Electric and Gas Dryers



DVE53BB8900T / DVG53BB8900T DVE53BB8900D / DVG53BB8900D DVE53BB8900G / DVG53BB8900G

Bespoke 7.6 cu. ft. Ultra Capacity Electric Dryer with Al Optimal Dry and Super Speed Dry Bespoke 7.6 cu. ft. Ultra Capacity Gas Dryer with Al Optimal Dry and Super Speed Dry

Feature Icons







AI Smart Dial





MultiControl™



Steam Sanitize+



ENERGY STAR® Certified



DV53BB8900HDA2

Bespoke 7.8 cu. ft. Ultra Capacity Ventless Hybrid Heat Pump Dryer with Al Optimal Dry



Product Overview

Product Title

DV53BB8900HDA2 - Bespoke 7.8 cu. ft. Ultra Capacity Ventless Hybrid Heat Pump Dryer with AI Optimal Dry

Heat Pump Dryer Description (329 Characters)

Samsung's Bespoke Ultra Capacity Ventless Hybrid Heat Pump Dryer uses up to 50% less energy,* offering a more efficient, cost-effective, and gentle way to dry your clothes. It has a sleek, flat-panel design, and is equipped with AI Optimal Dry, which uses 9 sensors to automatically sense temperature and humidity inside the drum.**

**Based on AI-created algorithm.

Easy Ads Link

Brushed Navy Heat Pump Dryer: https://dam.gettyimages.com/p/z0c3461/digital-appliances?o=AND&q=DV53BB8900HDA2

Available Color



Brushed Navy Heat Pump Dryer Model Number: DV53BB8900HDA2 Heat Pump Dryer UPC: 887276716268





^{*}Tested in accordance with Department of Energy automatic termination test procedure, (also known as D2), normal cycle, 8.45 lb load with Ventless Hybrid Heat Pump (DV53BB8900HDA2) vs. Vent (DVE53BB8900*A3). Actual results may vary depending on individual use.

Carousel Image Order Heat Pump Dryer - DV53BB8900HDA2



Heat Pump Dryer: Overview | Messaging | Specs | Icons













DV53BB8900HDA2

Bespoke 7.8 cu. ft. Ultra Capacity Ventless Hybrid Heat Pump Dryer with Al Optimal Dry



Heat Pump Dryer Features and Benefits: DV53BB8900HDA2

				1
Headline	Feature Name	Long Body Copy	Short Body Copy	Associated Image
Use up to 50% less energy*	Ventless Hybrid Heat Pump	Ventless Hybrid Heat Pump Technology uses up to 50% less energy,* meaning a more efficient and cost-effective way to dry your laundry. Plus, its ventless design allows for simple installation in a variety of places. *Tested in accordance with Department of Energy automatic termination test procedure, (also known as D2), normal cycle, 8.45 lb load with Ventless Hybrid Heat Pump (DV53BB8900HDA2) vs. Vent (DVE53BB8900*A3). Actual results may vary depending on individual use.	A ventless, more energy- efficient, cost-effective and gentle way to dry your clothes.	Electric Heater Inverter Heat Pump
Bespoke design, intelligent dry	N/A	Laundry reimagined with a clean, flat-panel design and AI-powered features that simplify your cleaning routine. Create a laundry space that fits your style with Bespoke AI Laundry.	Flat-panel design and AI- powered features that simplify your cleaning routine.	
Drying, simplified	AI Optimal Dry	Our AI Optimal Dry cycle uses 9 sensors to automatically sense temperature and humidity inside the drum, [*] making sure your laundry is optimally dried. *Based on AI-created algorithm.	Uses 9 sensors to automatically sense temperature and humidity inside the drum.* *Based on AI-created algorithm.	SIMSUND SIMSUND D D D D D D D D D D D D D






Headline	Feature Name	Long Body Copy	Short Body Copy	Associated Image
Make your laundry routine more simple	AI Smart Dial	Samsung's easy to use, AI Smart Dial simplifies your dryer's control panel, learns and recommends your favorite cycles,* and allows you to customize your cycle list, making laundry day a breeze. *AI Smart Dial makes recommendations within 30 days of use based on cycle selections, time selected, and other factors.	Samsung's easy to use, Al Smart Dial simplifies your dryer's control panel and makes laundry day a breeze.	Image: Second state sta
Controls within reach	MultiControl™	Eliminate the long reach and control your dryer right from your washer when the units are stacked.* *Use of this feature requires a stacked AI Smart Dial washer and dryer and Bespoke Heat Pump Stacking and MultiControl [™] Combo Kit (SKK-9ALD), which is sold separately.	Control your dryer right from your washer when the units are stacked.* *Use of this feature requires a stacked AI Smart Dial washer and dryer and Bespoke Heat Pump Stacking and MultiControl [™] Combo Kit (SKK-9ALD), which is sold separately.	
Refresh your laundry	Sanitize Cycle	Our Sanitize cycle uses high heat to help refresh clothing, linens, towels, baby clothes and more.	High heat helps refresh your laundry.	





Headline	Feature Name	Long Body Copy	Short Body Copy	Associated Image
Keep your dryer fresh	Self Dry	Use the Self Dry cycle to remove excess moisture from the inside of the drum, to help keep your dryer smelling fresh.	Removes excess moisture from the drum and helps keep your dryer smelling fresh.	
N/A	ENERGY STAR [®] Certified	ENERGY STAR [®] Certified, [*] so you use less energy without sacrificing performance or functionality. *Visit www.energystar.gov for more information on ENERGY STAR [®] guidelines.	Eco-friendly and energy- efficient.	<image/>
Space-saving design	Shallow Closet-Depth Fit* *Designed to fit a 38" installation depth.	Perfect for any laundry space, this dryer has a shallower depth for easy closet installation,* without sacrificing capacity. *Designed to fit a 38" installation depth.	A shallower depth allows for easy closet installation [*] without sacrificing capacity. *Designed to fit a 38" installation depth.	Shallow Depth • • • • • • • • • • • • • • • • • • •






	Lloodling	Headline Easture Name Long Rody Conv Short Rody Conv			
	Headline	Feature Name	Long Body Copy	Short Body Copy	Associated Image
	Fits any space	Flexible Installation	Install your washer and dryer stacked or side by side to fit any space.	Your choice, stacked or side by side.	
	Control in the palm of your hand	Wi-Fi Connectivity	Wi-Fi connected so you can get end-of-cycle alerts, remotely start and stop your dryer, schedule cycles on your time, and more right from your smartphone with the SmartThings App.* *Requires wireless network, Samsung account and SmartThings App. The Samsung SmartThings App supports Android OS 4.0 (ICS) or later which is optimized for Samsung smartphones (Galaxy S and Galaxy Note series). This app also supports iOS 7 or later for iPhone models. SmartThings App available in App Store and Play Store.	Get end of cycle alerts, remotely start, schedule and more from your smartphone with the SmartThings App.* *Requires wireless network, Samsung account and SmartThings App. The Samsung SmartThings App supports Android OS 4.0 (ICS) or later which is optimized for Samsung smartphones (Galaxy S and Galaxy Note series). This app also supports iOS 7 or later for iPhone models. SmartThings App available in App Store and Play Store.	<complex-block></complex-block>
	Worry-free drying	Sensor Dry	Automatically optimizes the time and temperature of your drying cycle to protect your clothes from heat damage, while avoiding excess energy use.	Helps prevent overdrying for optimal fabric care.	

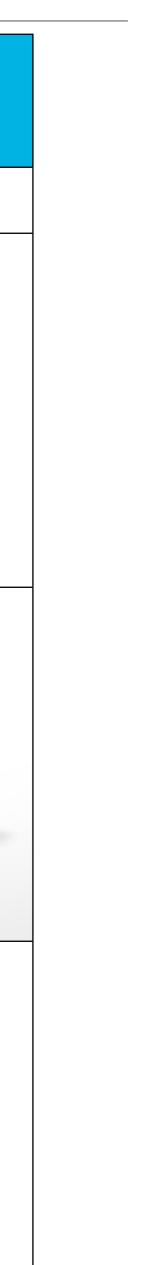




Headline	Feature Name	Long Body Copy	Short Body Copy	Associated Image
Dry more items in a single load	7.8 cu. ft. Ultra Capacity	Fewer loads, less time in the laundry room, and more time doing the things you love.	Fewer loads, less time in the laundry room.	
Stop the fluff	Lint Filter Indicator	Worry less about lint or fluff blocking the dryer's air intake. The control panel provides a helpful reminder to clean the filter to keep your dryer running smoothly.	The control panel lets you know when it's time to clean the filter.	Hello! Clean filter before use
Materials that last	Stainless Steel Drum	Keep your dryer looking like new with a durable stainless steel drum that helps prevent nicks and scratches.	A durable stainless steel drum helps prevent nicks and scratches.	Lasting efficiency Lasting efficiency




Headline	Feature Name	Long Body Copy	Short Body Copy	Associated Image
Improved air circulation	360 Air Flow	360 Air Flow evenly distributes air throughout the drum during the cycle, ensuring powerful – yet gentle – drying performance.	N/A	
Reduced dust and hassle	3 Layered Filter System	Our 3 Layered Filter System helps trap dust and lint during the drying cycle for easy maintenance.	N/A	
Beautiful design, built to last	Premium Tempered Glass Door	Made with a more scratch-resistant, flat tempered glass, our premium design door combines an upscale look with a durable finish.	A more scratch-resistant tempered glass door combines an upscale look with a durable finish.	



61


Headline	Feature Name	Long Body Copy	Short Body Copy	Associated Image
Put an end to stray socks	Internal Drum Light	An internal drum light lets you see the contents of your dryer more clearly, meaning fewer missed socks or small items.	An internal drum light lets you see the contents of your dryer more clearly.	
Flexible opening	Reversible Dryer Door	Choose which way your dryer door opens to better suit your laundry room layout.	Choose which way your dryer door opens.	
Easier use, for everyone	ADA Compliant	With use of a Samsung Riser, [*] your washer or dryer is compliant with the Americans with Disabilities Act (ADA), making loading and unloading much easier. *ADA Compliant when using 27" wide riser. (Riser model codes: WE272NV, WE272NW, WE272NC)	Designed for easy use for everyone.* *ADA Compliant when using 27" wide riser. (Riser model codes: WE272NV, WE272NW, WE272NC)	





Headline	Feature Name	Long Body Copy	Short Body Copy	Associated Image
Perfect pair	Matching Washer	Samsung washers and dryers team up to make light work of laundry day.	N/A	
N/A	Matching Accessories	Round out your laundry setup with a matching pedestal, riser, and more.	N/A	







DV53BB8900HDA2

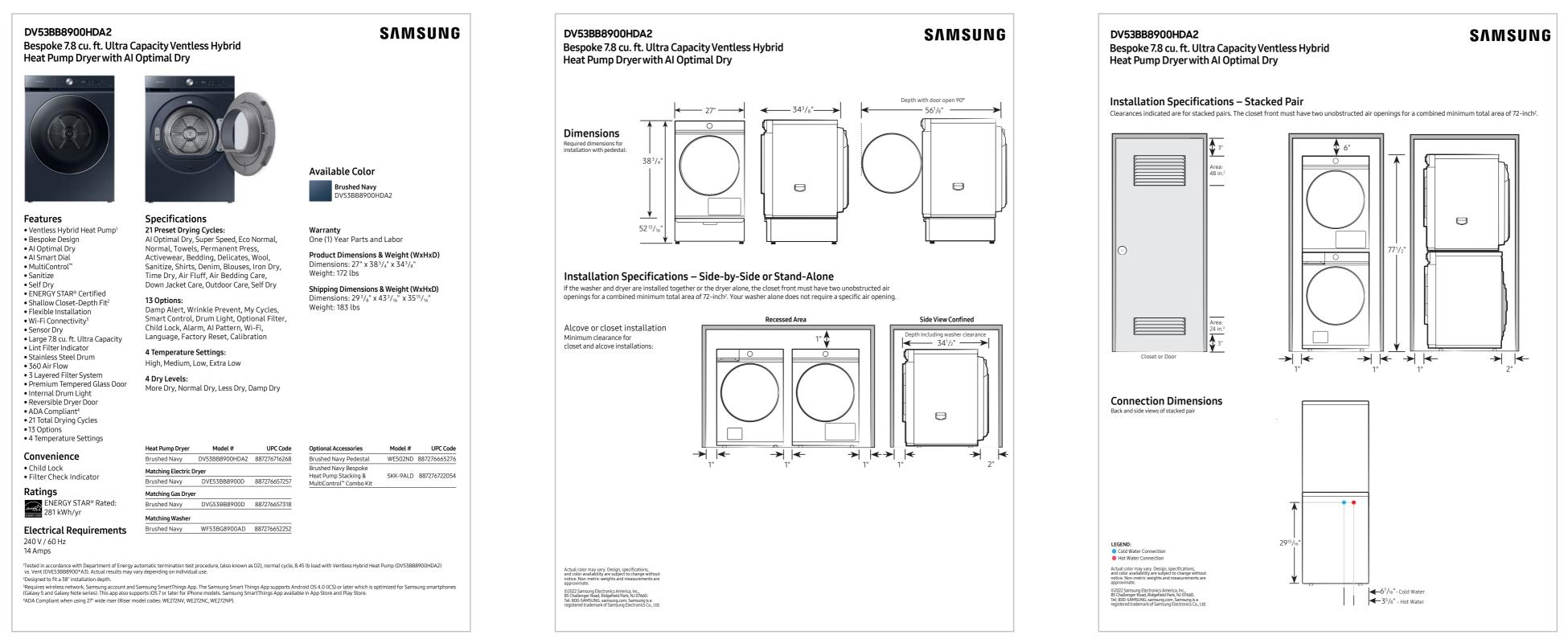
Bespoke 7.8 cu. ft. Ultra Capacity Ventless Hybrid Heat Pump Dryer with Al Optimal Dry

Related Products and Accessories

Bespoke Washer Series	Bespoke Pedestal	Bespoke Heat Pump Stacking and MultiControl™ Combo Kit
WF53BB8900AD	WE502ND	SKK-9ALD



Spec Sheet



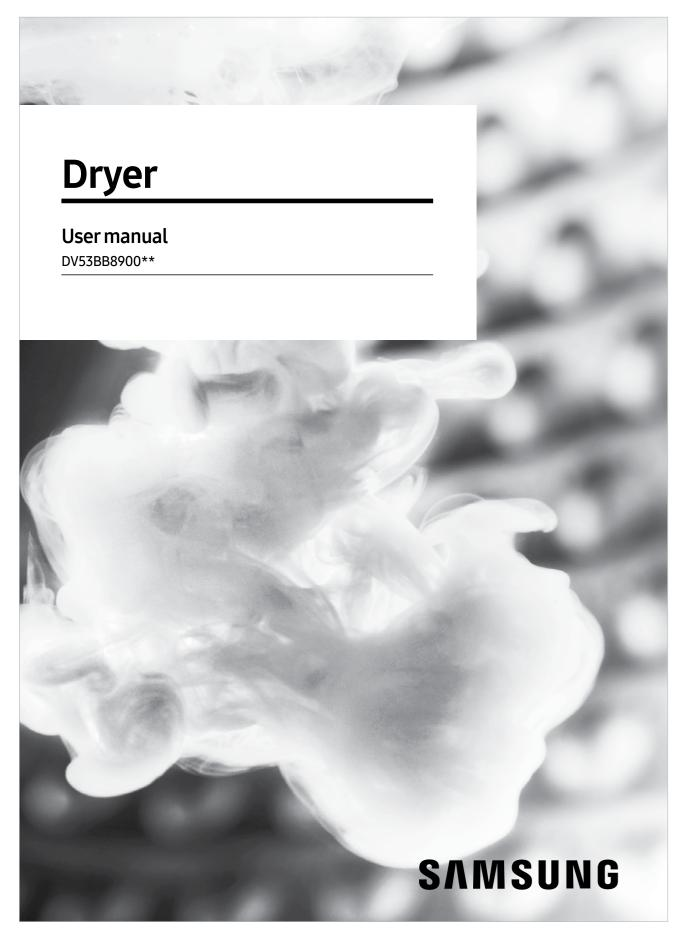
Heat Pump Dryer Spec Sheet - page 1

Heat Pump Dryer Spec Sheet - page 2

Heat Pump Dryer Spec Sheet - page 3



User Manual and Warranty



User Manual - Heat Pump Dryer

LIMITED WARRANTY (U.S.A.) – SAMSUNG DRYER

Models: DV53BB8900HDA2

LIMITED WARRANTY TO ORIGINAL PURCHASER WITH PROOF OF PURCHASE

This SAMSUNG brand product, as supplied and distributed by SAMSUNG ELECTRONICS AMERICA INC. (SAMSUNG) and delivered new, in the original carton to the original consumer purchaser, is warranted by SAMSUNG against manufacturing defects in materials or workmanship for the limited warranty period, starting from the date of original purchase, of:

One (1) Year Parts and Labor

This limited warranty is valid only on products purchased and used in the United States that have been installed, operated, and maintained according to the instructions attached to or furnished with the product. To receive warranty service, the purchaser must contact SAMSUNG at the address or phone number provided below for problem determination and service procedures. Warranty service can only be performed by a SAMSUNG authorized service center. The original dated bill of sale must be presented upon request as proof of purchase to SAMSUNG or SAMSUNG's authorized service center to receive warranty service.

SAMSUNG will provide in-home service within the contiguous United States during the warranty period at no charge, subject to availability of SAMSUNG authorized servicers within the customer's geographic area. If in-home service is not available, SAMSUNG may elect, at its option, to provide transportation of the product to and from an authorized service center. If the product is located in an area where service by a SAMSUNG authorized servicer is not available, you may be responsible for a trip charge or required to bring the product to a SAMSUNG authorized service.

To receive in-home service, product must be unobstructed and accessible to the service agent.

During the applicable warranty period, a product will be repaired, replaced, or the purchase price refunded, at the sole option of SAMSUNG. SAMSUNG may use new or reconditioned parts in repairing a product, or replace the product with a new or reconditioned product. Replacement parts and products are warranted for the remaining portion of the original product's warranty or ninety (90) days, whichever is longer. All replaced parts and products are the property of SAMSUNG and you must return them to SAMSUNG.


Warranty - Heat Pump Dryer



DV53BB8900HDA2

Bespoke 7.8 cu. ft. Ultra Capacity Ventless Hybrid Heat Pump Dryer with Al Optimal Dry

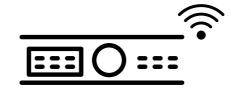
Feature Icons



Ventless Hybrid Heat Pump



AI Optimal Dry



AI Smart Dial





ENERGY STAR® Certified

MultiControl™

Steam Sanitize+



SAMSUNG