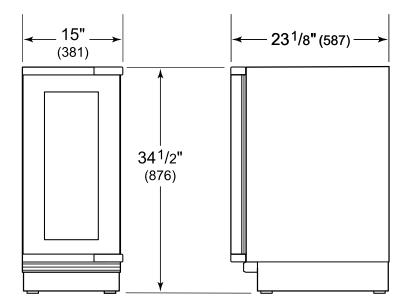
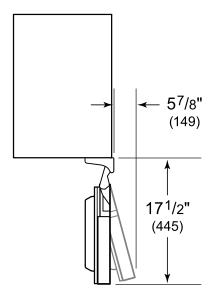
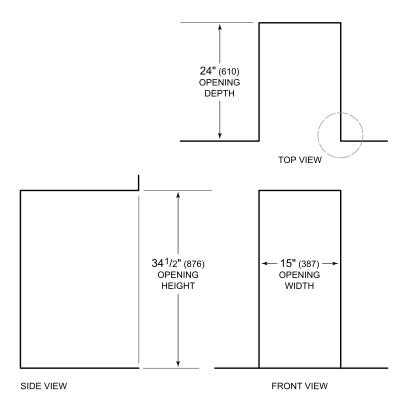
Dimensions



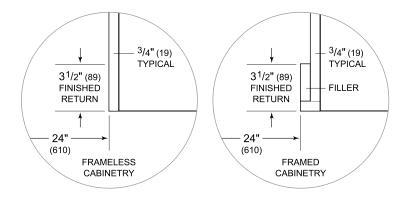
HEIGHT DIMENSIONS ± 1/2" (13)



Standard Installation



NOTE: $3^{1}/2^{\circ}$ (89) finished returns will be visible and should be finished to match cabinetry.

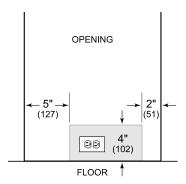


Electrical Requirements

Electrical Requirements

Electrical Supply 115 VAC, 60 Hz Electrical Service 15 amp dedicated circuit

Electrical Location Illustration



Interior View

