QUICK REFERENCE GUIDE



2218R • 18" Solid Door Refrigerator • 2000 Series





STAINLESS

SOLID



INTEGRATED SOLID

PERFORMANCE	 Volume of 3.4 cu ft holds up to 79 bottles (12 oz) or 123 cans (12 oz) Digital Touch Pad Control is conveniently located on upper face of unit Temperature range: 34°F - 45°F Convection cooling system rapidly and efficiently takes items to the set temperature Maintains temperature to within 1°F of the set point to maximize preservation
INTERIOR/EXTERIOR	 Black interior is illuminated with LED Lighting Four adjustable tempered glass shelves with 11 height positions Full-extension, slide-out crisper drawer is removable for easy cleaning Standard commercial stainless steel handle is interchangeable with professional handle accessory Must be ordered right-hand or left-hand hinged
INTEGRATION	 Robust, concealed and covered hinges with built-in door stop and closer Integrated model requires ³/₄" custom door panel (panels not supplied by U-Line) Fixed grille can accept an integrated toe-kick Four independently adjustable leveling legs provide a precise undercounter fit

MODEL DETAILS

Model	Voltage/Hz	Door Swing	Finish	Shipping Weight
U-2218RS-00A	115 / 60	Right-Hand Hinge	Stainless Solid	119 lbs
U-2218RS-01A	115 / 60	Left-Hand Hinge	Stainless Solid	119 lbs
U-2218RINT-00A	115 / 60	Right-Hand Hinge	Integrated Solid	116 lbs
U-2218RINT-01A	115 / 60	Left-Hand Hinge	Integrated Solid	116 lbs

ACCESSORIES

Model	Description	Finish	Shipping Weight
23074	Professional Door Handle, 1 1/4" Diameter	Stainless	2 lbs
23073	Commercial Door Handle, 7⁄8″ Diameter	Stainless	2 lbs

FEATURES & BENEFITS

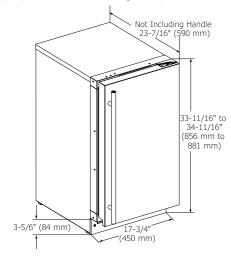
QUICK REFERENCE GUIDE



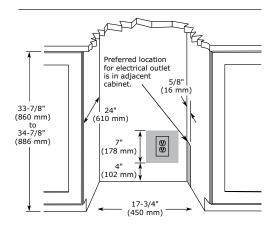
2000 Series • 18" Solid Door Refrigerator • 2218R

DIMENSIONS

Dimensions shown apply to all finishes, including Integrated (INT) models with $\frac{3}{4}$ " integrated panel/frame installed.



CABINET CUT-OUT



INSTALLATION NOTES

When installing adjacent to wall, ensure 2 $^{1\!/\!2''}$ clearance on hinged side for 90° door opening, allowing ample room for door handle.

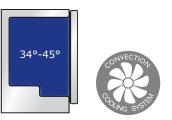
No additional clearance around sides, top or rear of unit is needed for ventilation.

Do not obstruct front grille air flow.

SPECIFICATIONS

Model	2218R
Amps: Running	1.2
Capacity: Bottle (12 oz)	79
Capacity: Can (12 oz)	123
Capacity: Volume (cu ft)	3.4
Control Type	Digital Touch Pad
Dimensions: Product Depth	23 7⁄16" / 590 mm
Dimensions: Product Height	33 ¹¹ /16" / 856 mm
Dimensions: Product Width	17 ¾" / 450 mm
Energy Consumption: Avg. Per Year	230 kWh
ENERGY STAR / CEE RATING	ENERGY STAR / Tier 3
Panel Height	30" / 762 mm
Panel Thickness	³ ⁄4" / 20 mm
Panel Type	Solid Panel
Panel Width	17 ½" / 445 mm
Product Weight: Max	110 lbs
Refrigerant Type	R600a
Sabbath (Star K Certified)	Yes
Temperature Range	34°F - 45°F

COOLING SYSTEM



ELECTRICAL REQUIREMENTS

This unit requires a grounded a polarized 115 VAC, 60 Hz, 15 A power supply (normal household current).



Please visit u-line.com to view this model's User Guide. All specifications are subject to change without notice.