

# ASSEMBLY INSTRUCTIONS COASTER FINE FURNITURE



Fine Furniture for every stage of life

222932 Nightstand

## ITEM: **222932**

#### **ASSEMBLY INSTRUCTIONS**



#### **ASSEMBLY TIPS:**

- 1. Remove hardware from box and sort by size.
- 2. Please check to see that all hardware and parts are present prior to start of assembly.
- 3. Please follow attached instructions in the same sequence as numbered to assure fast & easy assembly.



#### **WARNING!**

- 1. Don't attempt to repair or modify parts that are broken or defective. Please contact the store immediately.
- 2. This product is for home use only and not intended for commercial establishments.

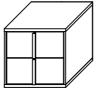


ASSEMBLY TIME

10 MINUTES

### PARTS IDENTIFICATION

A NIGHTSTAND



1PC

B LEG



4PCS

### HARDWARE IDENTIFICATION

1 BOLT (M6 x 16MM - RBW)



8PCS

2 ALLEN WRENCH (M4 x 110MM - BLK)



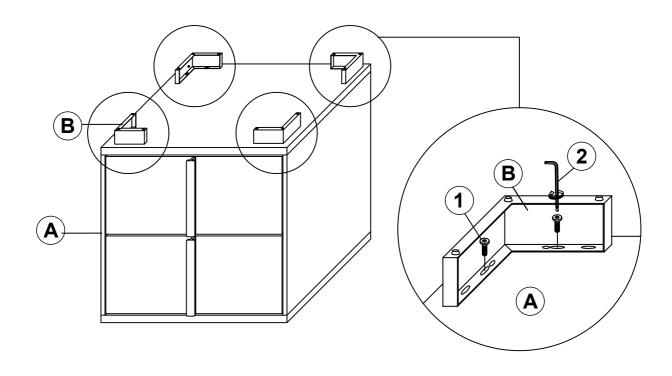
1PC

# ITEM: **222932**

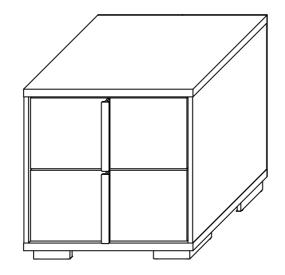
## **ASSEMBLY INSTRUCTIONS**



# STEP 1



# STEP 2 COMPLETE

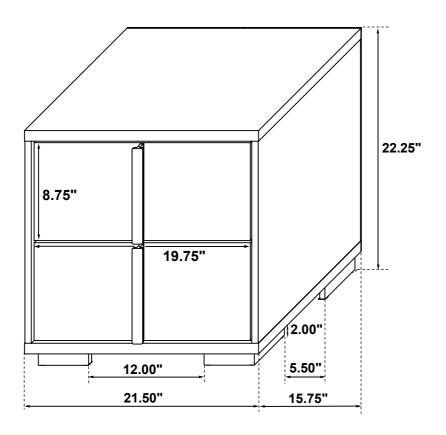




ITEM: **222932** 



Inner Size of Drawer: 15.00"W X 12.25"D X 5.00"H X 0.25"T



Note: Dimension tolerance ±5%