

VENTILATION HOOD INSERT

SIGNATURE FEATURES



DUAL-CENTRIFUGAL FANSThe ultraquiet blower allows you to dial in the precise airflow needed.



STAINLESS STEEL FILTERSDishwasher-safe for easy cleaning.



LUXURY-DESIGN® LIGHTINGFour halogen lights give brilliant illumination of your cooking surface.



BLOWER MOTOR SYSTEM OPTIONS

Choose the style of ventilation from an integrated or remote blower installation option.

El30Hl55KS

PRODUCT DIMENSIONS

 Height
 11-1/2"

 Width
 30"

 Depth
 22"

MORE EASY-TO-USE FEATURES

PLATINUM STAR® LIMITED WARRANTY

Our exclusive limited warranty that includes a 3-year coverage on parts and one year on labor without charge.1

Available in:

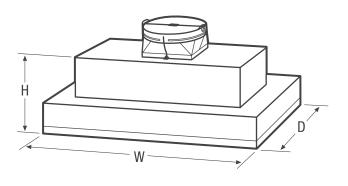


(S)

Eligibility based on product registration with Electrolux North America within 60 days of purchase. Products must have been purchased on or after July 1, 2013. Coverage includes material parts for 3 years and labor for 1 year.



FEATURES	
Nominal Width	30"
Installation Type	Hood Insert
Style	Stainless Steel
Air Discharge	Vertical or Horizontal
Air Delivery – (CFM)	
Integrated Blower Motor	600
Remote Blower Motor	600
Blower Type –	
Integrated	Centrifugal
Remote	Centrifugal
Mechanical Controls	Yes
Fan Speeds	4
Quad Halogen Lights (High/Low)	Yes
Dishwasher Safe Stainless Steel Filters	Yes
Exhaust Duct	External
Duct Recommended for 600 CFM Blower	6" or 8"
BLOWER MOTOR SYSTEM OPTIONS 600 CFM Integrated Blower Motor System Kit 600 CFM Remote Blower Motor System Kit	EI06HIPIKS EI06HIPRKS
SPECIFICATIONS	
Color –	
Stainless Steel	S
Voltage Rating	120V/60 Hz/15 or 20A
Connected Load (kW Rating) @ 120 Volts) [‡]	
Integrated/Remote Blower Motor	.40
Amps @ 120 Volts –	
Integrated / Remote Blower Motor	3.7
Shipping Weight (Approx.) –	
Hood Insert	40 Lbs.
Integrated Blower Motor*	14 Lbs.
Remote Blower Motor*	40 Lbs.
Sones Rating –	
Integrated Blower Motor	11.9
Remote Blower Motor	4.9
For use on adequately wired 120V, dedicated circuit having 2-wire service Appliance must be grounded for safe operation.	
*Blower Motor System ordered separate from hood. Blower Motor System i	nii siiippeu separate. Uniy one system Kit is



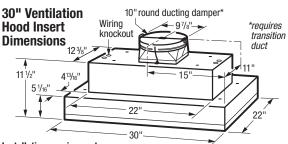
PRODUCT DIMENSIONS	5	
Height	11-1/2"	
Width	30"	
Depth	22"	

Model	EI30HI55K	EI36HI55K
EIO6HIPIKS (600 CFM Integrated Blower Kit)	•	•
EIO6HIPRKS (600 CFM Remote Blower Kit)	•	•

 $[\]bullet$ You can use your range hood model with this blower motor kit.



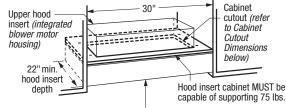




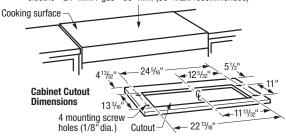
Installation requirements:

Vent Hood Insert requires installation of Blower Motor System (integrated or optional remote) and custom-built enclosure. For installation details and specifications, refer to Product installation Guide on web.

Cabinet & Cutout Dimensions



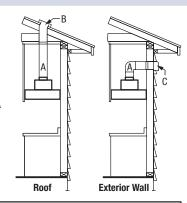
Distance from bottom of canopy to cooking surface: electric - 24" min. / gas - 30" min. (36" max. recommended)

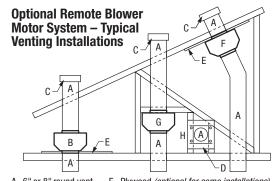


Venting Methods

A. 6" or 8" round vent B. Roof cap C. Wall cap

Note: 6" or 8" round vent system recommended for 600 CFM Blower Motor System. (Flexible vent not recommended.)





- A. 6" or 8" round vent with transition duct
 - Mount blower on
- top of ceiling joists C. Roof caps
- D. Wall Cap
- E. Plywood *(optional for some installations)*.F. Mount blower on underside of roof rafters
- G. Mount blower from cross-members tied to trusses
- H. Duct horizontal; mount blower to crossmembers tied to trusses

Note: Structure MUST be capable of supporting 50 lb. weight of Remote Blower Motor System

30" Ventilation Hood Insert Specifications

- Product Weights: Hood Insert 26 lbs.; Integrated Blower 11 lbs.; Remote Blower – 29 lbs.
- 30" Vent Hood Insert requires custom-built enclosure with installation of Integrated Blower Motor System (600 CFM) into upper hood insert's housing; or optional Remote Blower Motor System (600 CFM) in separate location. (For installation details and specifications, refer to Product Installation Guide on web.)
- Voltage Rating 120V/60 Hz/15 Amps
- Connected Load (kW Rating) @ 120 Volts = 0.40 kW. (For use on adequately wired 120V, dedicated circuit having 2-wire service with a separate ground wire. Appliance must be grounded for safe operation.)
- Amps @ 120 Volts = 3.7 Amps
- Always consult local and national electric codes. Check local building codes for installation requirements, as they may vary per locale.
- Makeup air systems may be required by local building codes when using ventilation systems greater than specified CFM of air movement. Specified CFM varies per locale.
- Custom-built enclosure required, with hood cabinet having 22" min. hood insert depth and 30" width between cabinet opening above cooking surface. Structure and support must be capable of supporting 75 lbs.
- · Locate hood insert away from strong draft areas.
- Minimum installation height allowed from bottom of hood canopy to cooking surface is 24" for electric and 30" for gas. (NOT more than 36" recommended.)
- Vent system MUST terminate outdoors through roof or wall; do NOT terminate into attic or other enclosed area.

- Exhaust opening has 10" diameter round vent outlet, requiring a 6" or 8" round transition duct.
- To provide efficient performance, length of vent system and number of elbows should be kept to minimum. Flexible vent greatly reduces performance and is not recommended.
- Use metal vent only rigid metal vent recommended; plastic or metal foil vent not recommended.
- For cold weather installation, additional backdraft damper and thermal break should be installed. Thermal break will minimize conduction of outside temperatures as part of the vent system with damper on cold air side of break, as close as possible to where vent system enters heated portion of house.

Optional Remote Blower Motor System Specifications

- Remote Blower installs separately from insert and MUST mount to secure roof, ceiling, wall, floor or new/existing frame construction; spanning studs or mounted to plywood between ceiling joists or roof rafters and may require additional framing. (For installation details and specifications, refer to Typical Venting Installations on this page and Product Installation Guide on web.)
- Structure and support MUST be capable of supporting 50 lb. weight.

Note: For planning purposes only. Refer to Product Installation Guide on the web at electroluxappliances.com for detailed instructions.

Blower Motor System Options

- Integrated 600 CFM Blower Motor System Kit (PN# EI06HIPIKS).
- Remote 600 CFM Blower Motor System Kit (PN# EI06HIPRKS).

Electrolux Major Appliances, N.A.